FORD TRACTOR

with

Ferguson System

TRACTOR PARTS PRICE LIST

MARCH 15, 1940

Sold and Distributed by
FERGUSON-SHERMAN MANUFACTURING CORPORATION
DEARBORN, MICHIGAN

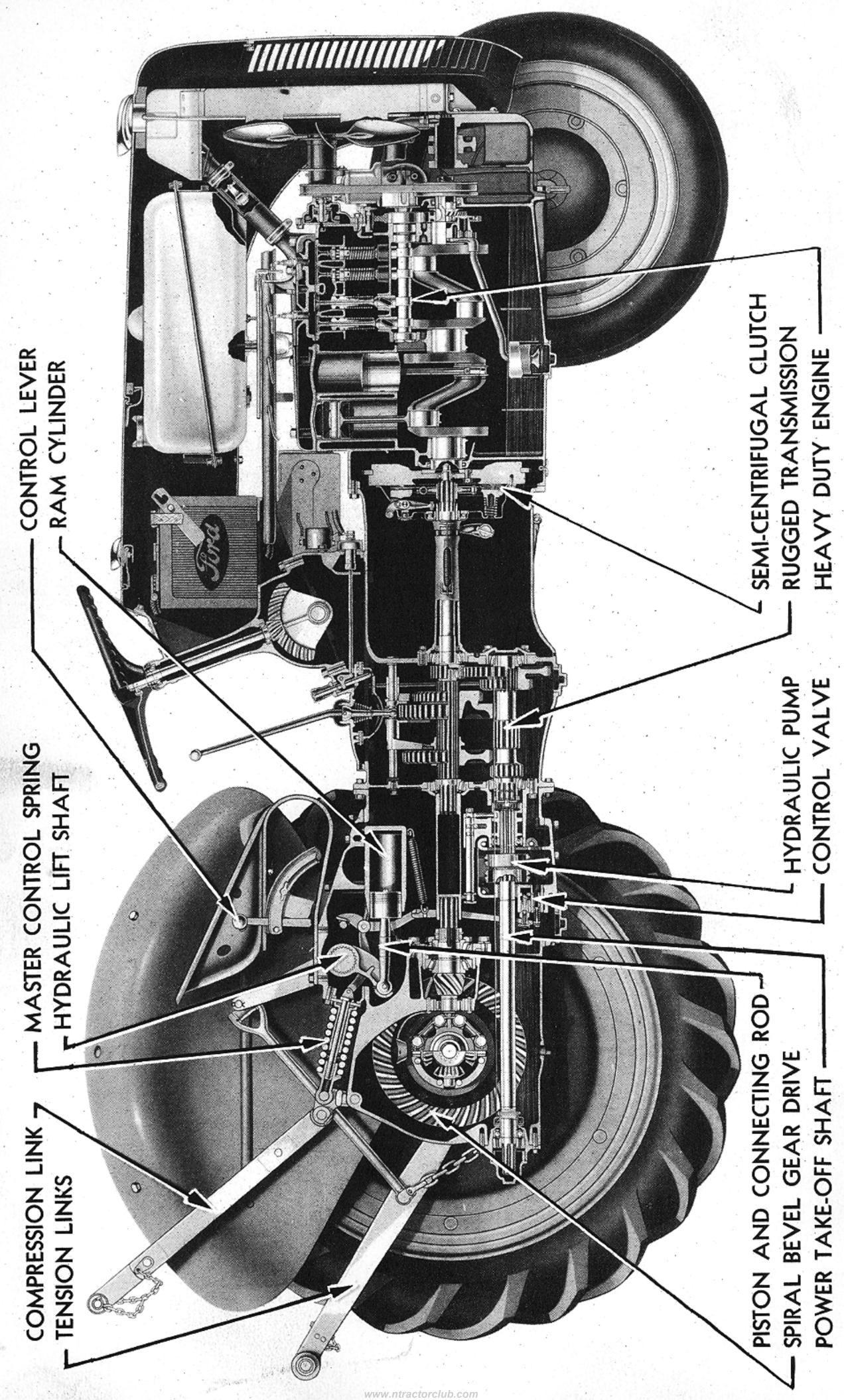
www.ntractorclub.com

FORD TRACTOR

with

Ferguson System

TRACTOR PARTS PRICE LIST



INDEX

	Page
CCESSORIES	41
IR CLEANER	33
MMETER	36
XLE - FRONT	14-17
XLE - REAR	18-21
BATTERY	36
BRAKES	13-14
CARBURETOR	32-33
DISTRIBUTOR AND COIL	37-38
DRAWBAR AND DRAWBAR STAY	21
ENGINE	23-25
TENDERS	39
THEL SYSTEM	31
ENERATOR	35-36
OVERNOR	40
HEAD LAMP	41
HOOD	39
HYDRAULIC LIFT	5-9
HYDRAULIC PUMP	. 9
MANIFOLD	31-32
MIFFLER	21-23
OIL FILTER	40-41
POWER TAKE-OFF PULLEY (ATTACHMENT)	9-12
RADIATOR AND GRILLE	28-29
SEAT - DRIVERS	5
STANDARD PARTS	42-46
STARTER AND DRIVE	36–37
STEERING GEAR	17-18
SVMBOLS	47–48
THROTTLE CONTROLS	, 33
TOOL BOX AND TOOLS	, 40
TRANSMISSION	. 25-28
WATER PUMP	. 29–31
WHEELS AND WHEEL HUBS	. 12–13
WIRING	. 38

INSTRUCTIONS FOR ORDERING PARTS

- Always give tractor number when requested in foot notes. The number is located on left side of motor block.
- 2. Always order by part number and name.
- 3. Part orders should be separate and not included with letters pertaining to other subjects.
- Specify how shipments are to be made— Freight, Parcel Post, or Express.
- 5. Order parts through your local distributor.

Prices subject to change without notice Copyright 1940

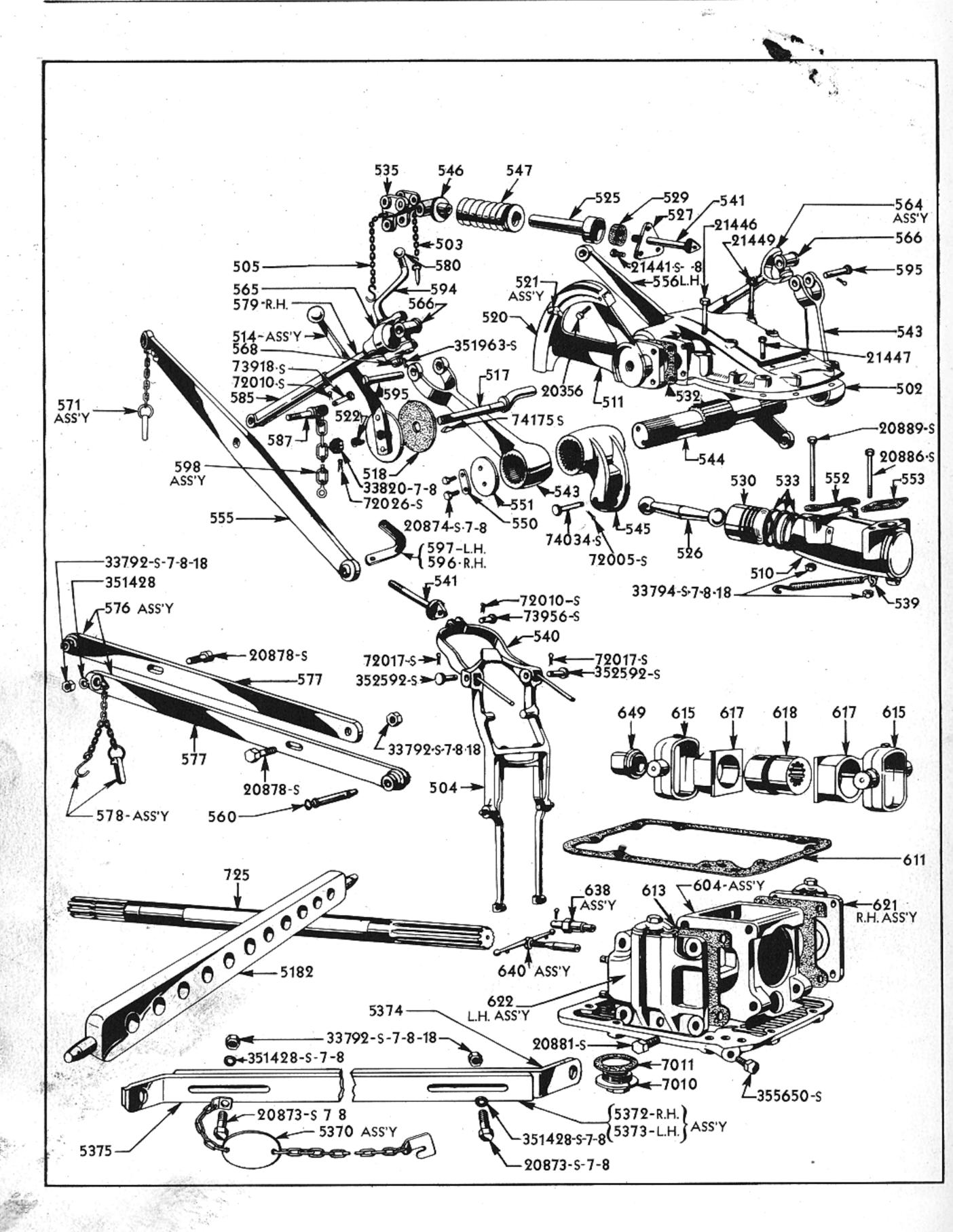
1	-

Part No.	Price	Part Name	Unit	Remarks	Type	Year
		SEAT DRIVERS		,		
		(See Illustration on Page 20)				
9N-400-A	\$ 2.15	Seat Assy Drivers (Steel)	1		9N	39–40
9N-400-B		Seat Assy Drivers (Plastic)	1		9N	39-40
350617-S7	.03	Bolt (Carriage)-Seat to Seat Spring				
•		7/16 - 20	1		9N	39-40
33792-S7-8	.02	Nut (Hex)-Seat Spring Bolt 7/16 - 20	1		9N	39-40
351436-S7-8	.01	Washer (Lock)-Seat to Seat Spring		·		
		Bolt 7/16	1		9N	39-40
9N-404	2.10	Spring-Drivers Seat	1		9N	39-40
21441-S7-8	.02	Bolt (Hex Head)-Spring Drivers Seat				
		7/16 - 14 x 1.128	2		9N	39-40

					T	T
9N-500	51.50	Hydraulic Lift Assy			9N	39-40
9N-501	11.25	Cover - Hydraulic Lift	1		9N	39-40
21447-S7-8	.03	Bolt (Hex Head)-Hydraulic Lift Cover	77		ONT	20 40
21446-S7-8	.03	to Center Housing 7/16-14 x 1.5	7	• • • • • • • • • • • • • • • • • • • •	9N	39–40
21440-31-0	.03	Bolt (Hex Head)-Hydraulic Lift Cover	3		9N	39-40
21449-S	.03	Bolt (Hex Head)-Hydraulic Lift Cover	3		914	39-40
22113		7/16-14 x 3.625	4		9N	39-40
9N-502	.12	Gasket - Hydraulic Lift Cover	1		9N	39-40
9N503	.40	Lynch Pin and Chain Assy Upper				
		Link (Front)	1		9N	39-40
9N-504	1.40	Fork Assy. (Hand Control)-Hydraulic				
		Lift	1		9N	39-40
	.75-M	Pin (Cotter)-Hydraulic Lift Hand				
72017-S	10-C	Control Fork 1/8 x 3/4	2		9N	39-40
	.03−X					
352592S	.03	Pin (Clevis)-Hydraulic Lift Hand	_			
ON # O #		Control Fork 1-1/4 x 3/8	2		9N	39-40
9N-505	.15	Upper Link Pin Chain Assy Front	1		9N	39-40
9N-510 20886-S	2.80	Cylinder - Hydraulic Lift	1		9N	39-40
20000-5	.03	Bolt (Hex Head)-Hydraulic Lift Cylinder to Cover 7/16-20 x 3.32	2		9N	39-40
20889-S	.05	Bolt (Hex Head)-Hydraulic Lift	4 .		9IN	39-40
20003-5	.03	Cylinder to Cover 7/16-20 x 5.00	2		9N	39-40
33794-S7-8-18	.02	Nut (Hex)-Cylinder to Hydraulic	~		1,511	33-40
		Lift Cover 7/16-20	4		9N	39-40
9N511	3.75	Quadrant Assy Hydraulic Lift		200		. 236.
		Control	- 1		9N	39-40
21441-S7-8	.02	Bolt (Hex Head)-Hydraulic Lift				
		Control Quadrant 7/16-14 x 1.128	4		9N	39-40
34808-S	.45-C	Washer (Lock)-Hydraulic Lift Control				1
	.01	Quadrant Bolt 7/16	4		9N	39-40
9N-512	.65	Lever Assy Hydraulic Lift	1		9N	39-40
9N-514	1.35	Control Lever and Friction Plate				
ON 517	1 20	Assy Hydraulic Lift	1		9N	
9N-517 33820-S7-8	1.30	Shaft - Hydraulic Lift Control Lever	1		9N	39–40
33020-31-0	.03	Nut (Castle Hex)-Control Lever Arm to Friction Plate 7/16-20	1		9N	39-40
	.75-M	Pin (Cotter)-Control Lever Arm to	•		914	39-40
72026-S	10-C	Friction Plate 1/8 x 7/8	1		9N :	39-40
, 4020	.03-X		•		214	03-40
74175-S	.01	Key (Woodruff)-Hydraulic Lift				
	+ - -	Control Lever #6	1		9N	39-40
9N-518	.04	Disc (Friction)-Hydraulic Lift				
		Control	1	1	9N	39-40

^{*} Not subject to regular discount.





	10	RD IRROTOR I IIRID I RI				-
Part No.	Price	Part Name	Unit	Remarks	Type	Year
Alge.		HYDRAULIC LIFT (CONT'D)				
9N-520	\$.30	Retainer - Hydraulic Lift Control				
9N-521	.40	Lever	1		9N	39–40
34745-S	.15-C	Lever	1		9N	39-40
350923-S7-8	.01	Control Lever 1/4" Nut (Special Wing) - Hydraulic Lift	1		9N	39-40
		Control Lever Stop	1.		9N	39-40
9N-522	.05	Washer - Hydraulic Lift Control Spring	1		9N	39–40
9N-523-A (.02	Gasket - Lower Link Support (Oval End)	2		9N	39-40
9N-523-B ±	.02	Gasket - Lower Link Support (Square End)	2		9N	39-40
9N-525	. 25	Spring Seat - Hydraulic Lift	ī		9N	39-40
9N-526	1.00	Connecting Rod - Hydraulic Lift	1 1			39-40
74034-S	.03	Pin (Clevis) - Piston Rod 5/16 x	1 .		-	05 10
74034-3		2-1/8	1		9N	39-40
72005-S	35-M .05-C	Pin (Cotter) - Piston Rod to Arm Pin	1		9N	39-40
	02-X		١,		ON	20 40
9N-527 21441-S7-8	.07	Plate - Hydraulic Lift Cover Bolt (Hex Head) - Hydraulic Lift	1		9N	39-40
		Cover Plate 7/16-14 x 1.128	3		9N	39-40
9N-529	.01	Felt - Hydraulic Lift Spring Seat .	1		9N	39-40
9N-530	1.35	Piston - Hydraulic Lift	1		9N	39-40
9N-531	3.45	Bushing - Hydraulic Lift	2		9N	39-40
9N-532	.02	Gasket - Hydraulic Lift Control	1		9N	39-40
9N-533	.10	Ring - Hydraulic Lift Piston	3		9N	39-40
9N-535	1.85	Rocker - Hydraulic Lift	1		9N	39-40
	1		2		9N	39-40
352625-S7-8	.15	Pin (Clevis) - Hydraulic Lift	4		314	35-40
9N-539	.05	Spring (Retracting) - Hydraulic Lift Fork	1 -		9N	39-40
9N-540	1.25	Fork - Hydraulic Lift Spring Control	1		9N	39-40
73956-S	.03	Pin (Clevis) - Plunger to Hydraulic Lift Spring Control Fork	1		9N	39-40
į.		Pin (Cotter) - Plunger to Hydraulic	1 -			
72010-S	{ .10-C				1.320	
9N-541	.45	Clevis Pin 1/8 x 5/8	1		9N	39-40
		Control	1		9N	39-40
9N-543	3.35	Arm - Hydraulic Lift	2		9N	39-40
9N-544	5.15	Shaft - Hydraulic Lift	1		9N	39-40
20874-S7-8	.03	Bolt (Hex Head) - Hydraulic Lift	4			39-40
		Shaft 7/16-20 x .68	1 4		9N	N. L. C. T. M. St.
9N-545	2.50	Arm - Hydraulic Lift Ram	1 1			39-40
9N-546	1.20	Yoke - Hydraulic Lift	1		9N	39-40
9N-547	2.40	Spring - Hydraulic Lift	1		9N	39-40
9N-550	.02	Washer (Lock) - Hydraulic Lift	2		9N	39-40
9N-551	.05	Washer - Hydraulic Lift	2		9N	39-40
9N-552	.01	Gasket - Hydraulic Lift	1		9N	39-40
9N-553	.01	Gasket - Hydraulic Lift	1		9N	39-40
9N-554	.25	Bearing Assy Hydraulic Lift	1	46	April 1	
		Leveling Gear	1		9N	39-40
9N-555	8.00	Link - Lower Lift R.H	1		9N	39-40
9N-556	8.00	Link - Lower Lift L.H	1	1		39-40
9N-560	.40	Pin - Hydraulic Lift	2		1	39-40
9N-562-A (.85	Plate - Lower Link Support (Oval		1		
		End)	2		9N	39–40
					And the second of the	and the same of the same



Part No.	Price	Part Name	Unit	Remarks	Type	Year
		HYDRAULIC LIFT (CONT'D)				
9N-562-B ±	\$.85	Plate - Lower Link Support (Square				
22267-S	.04	End)	2	••••••	9N	39-4
33817-S	.02	7/16-20 x 1-3/4	. 2		9N	39-4
	(.50-M	to Rear Axle Housing 7/16-20	2		9N	39–4
72009-S	10-C .02-X		2		9N	39-4
9N-563 33860-S	.45	Shaft - Lower Link Nut (Castle) - Lower Link Shaft	2		9N	39–4
	(1.50-M	5/8 x 18 Pin (Cotter) - Lower Link Shaft	4		9N	39–4
72080-S	{ .20−C .05−X		4	• • • • • • • • • • • • • • • • • • • •	9N	39-4
351505-S7- 8-18	.01	Washer (Flat) - Lower Link Shaft 5/8	2		9N	39_4
9N-564	2.40	Leveling Rod Assy Hydraulic Lift L.H.	1		ON	20.4
9N-565 74127-S	2.65 .01	Leveling Box - Hydraulic Lift Plug (Expansion) - Hydraulic Lift	. 1			39-4 39-4
353034-A1-	.09	Leveling Box Assy. 1-3/4 Fitting (Lubrication) - Hydraulic	1	•••••	9N	39-4
S7-8 9N-566	2.10	Lift Leveling Box Assy. 1/4 - 28 Knuckle - Hydraulic Lift	2 2			39-4 39-4
9N-567	.25	Oil Tube - Differential Housing	1 1			39-4
9N-568	1.15	Gear - Leveling Lever	î			39-4
N-569	13.75	Leveling Box Assy Hydraulic Lift	î			39-4
9N-571	.50	Clip and Chain Assy Lynch Pin Lower Link	2			39-4
9N-576 20878-S7-8	4.50 .03	Link Assy Upper	1			39-4
351428-S7-8	.01	7/16-20 x 1.25	2		9N	39–4
3 37 92– S7 –8	.02	7/16	2		9N	39–4
O	78	Link Bolt 7/16-20	2		9N	39-4
N-577	1.95	Link - Upper	2		9N	39-4
N-578	.95	Anchor Chain Assy	1		9N	39-4
N-579	4.30	Shaft - Leveling Gear - R.H	1		9N	39-4
N-580	. 25	Ball - Lever	3		9N	39-4
N-585 353043-A2-	1.55	Fork - Lift Rod R.H	1		9N	39–4
S7-8		Lift Leveling Box Assy. 1/4-28	1		9N	39-4
N-587 33860-S	.35	Bolt (Eye) - Check Chain Nut (Castle) - Check Chain Bolt	2		9N	39–4
	(.75-M	5/8 - 18 Pin (Cotter) - Check Chain Eye Bolt	2	•••••	9N	39–4
72035-S	.10-C .03-X	1/8 x 1"	2	• • • • • • • • • • • • • • • • • • • •	9N	39-4
N-594 351963-S	1.25	Lever (Leveling) - Hydraulic Lift . Rivet (Special Oval C'Sunk Head) - Leveling Lever to Leveling	1 -	••••••	9N	39-40
N-595	.08	Lever Gear 3/16 x .94 Pin (Leveling) - Hydraulic Lift	1		9N	39-4
		Fork	4		9N	39-40
72035-S	.10-C	1 [#]	4		9N	39-40

^{*} Not subject to regular discount.

		_		
	Sec. lies			
			200	-
- 2				
- 4		100		
•		•		

Part No.	Price	Part Name	Unit	Remarks	Туре	Year
		HYDRAULIC LIFT (CONT'D)		,		
9N-596	\$.15	Anchor - Lower Link Check Chain R.H.	1		9N	39-40
9N-597 21442-S7-8	.15	Anchor - Lower Link Check Chain L.H. Bolt (Hex Head) - Lower Link Check	1			39-40
	.03	Chain 7/16-14 x 1.374	4		9N	39 – 40
9N-598 73918-S	1.10 1.35-C	Chain - Lower Link Anchor	2	• • • • • • • • • • • • • • • • • • • •	9N	39–40
	.02	Chain 5/16 x 1-1/8	4		9N	39–40
72010-S	.75-M .10-C .03-X	Pin (Cotter) - Lower Link Anchor Chain 1/8 x 5/8	4		9N	39–40
9N-599	9.85	Quadrant and Lever Assy Hydraulic	1		9N	39–40

HYDRAULIC PUMP

(See Illustration on Page 6)

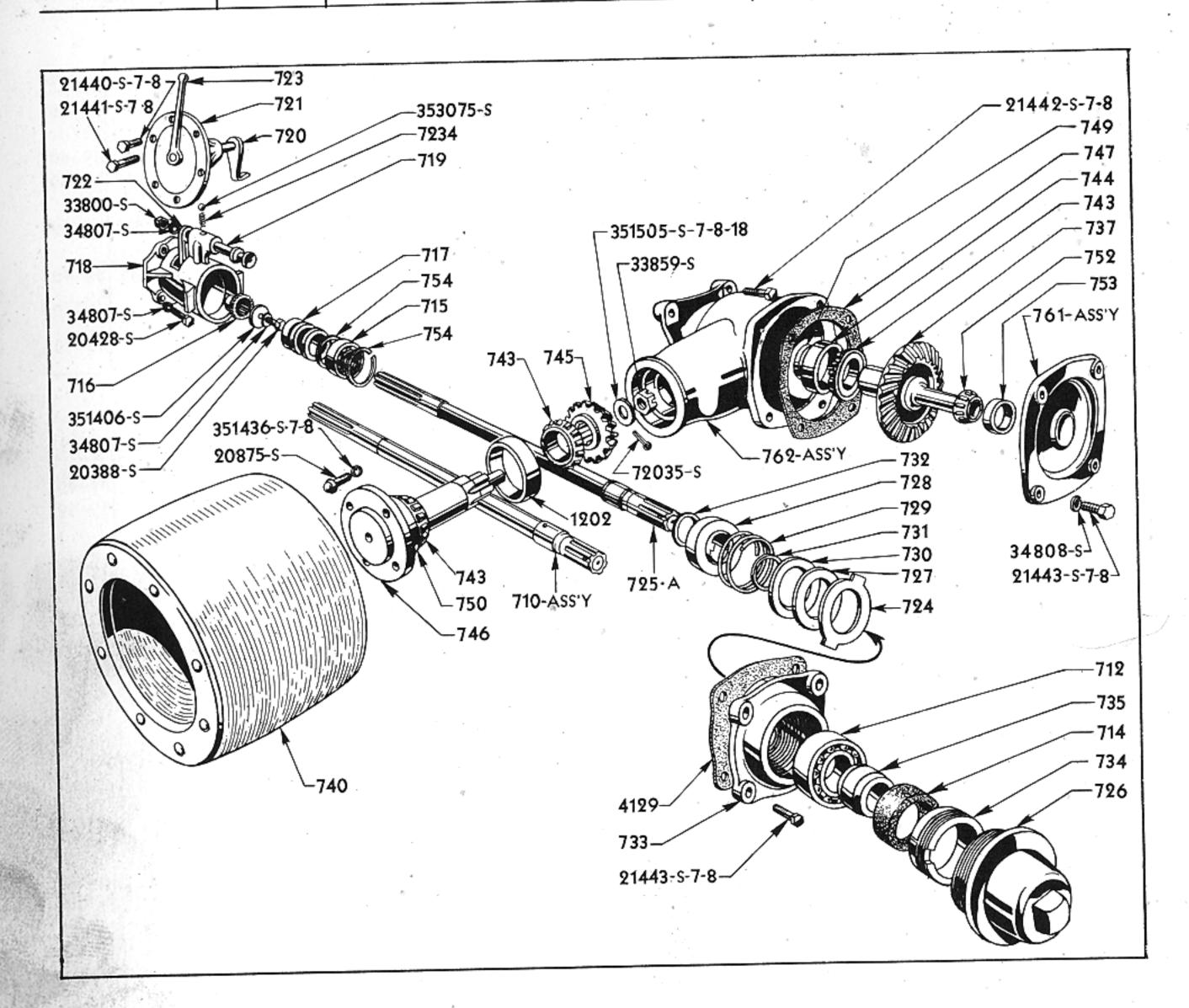
9N-600	38.75	Hydraulic Pump	1		9N	39-40
9N-604	11.50	Base Assy Hydraulic Pump	1		9N	39-40
21447-S7-8	.03	Bolt (Hex Head) - Hydraulic Pump				
		Base to Center Housing 7/16-14 x				Market
		1.5	9		9N	39-40
351428-S7-8	.01	Washer (Special Plain) - Hydraulic			- 4	
		Pump Base 7/16	9		9N	39-40
9N-611	.07	Gasket - Hydraulic Pump (Bottom)	1		9N	39-40
9N-613	.03	Gasket - Hydraulic Pump	2		9N	39-40
9N-615	1.90	Piston - Hydraulic Pump	2		9N	39-40
9N-617	.75	Cam Block - Hydraulic Pump	2		9N	39-40
9N-618	2.45	Cam - Hydraulic Pump	1		9N	39-40
9N-621	7.50	Valve Chamber Assy R.H Hydraulic				
		Pump	1		9N	39-40
9N-622	7.50	Valve Chamber Assy. L.H Hydraulic				
		Pump	1		9N	39-40
20881-S	.03	Bolt (Hex Head) - Hydraulic Pump				
		Valve Chamber 7/16-20 x 1.56	8		9N	39-40
9N-636	.18	Plug - Hydraulic Pump	4		9N	39-40
9N-638	.65	Safety Valve Assy Hydraulic Pump.	1		9N	39-40
9N-640	1.05	Control Valve Assy Hydraulic Pump	1		9N	39-40
9N-649	.60	Bushing - Hydraulic Pump	1		9N	39-40

POWER TAKE-OFF PULLEY ATTACHMENT

9N-700-A	15.00	Power Take-Off Pulley Attachment Assy	1	Before Tractor		
9N-700-B	15.00	Power Take-Off Pulley Attachment		No. 7453	9N	39–40
		Assy.	1	After Tractor		
				No. 7452	9N	39~40
9N-710	8.35	Shaft and Sleeve Assy Power Take-				
		Off	1	After Tractor		
				No. 7452	9N	39-40
9N-712	2.20	Bearing Assy. (Rear) - Power Take-				
		Off	1		9N	39-40
9N-714	.06	Washer - Power Take-Off	1		9N	39-40
9N-715	2.10	Bearing Assy Power Take-Off	1		9N	39-40
9N-716	.80	Hub - Power Take-Off Clutch	1		9N	39-40
351406-S	.70-C	Washer (Special) - Power Take-Off				
	.01	13/32 I.D. x 1.50 O.D	1		9N	39-40
· .						

*. Not subject to regular discount.

Part No. Price Part Name Unit Remarks Type Year



POWER TAKE-OFF PULLEY ATTACHMENT (CONT'D)

				,		
20388-S	\$.02	Bolt (Hex Head) - Power Take-Off Clutch Hub 3/8 - 16 x 1	1		9N	39-40
34807-S	.20-C .01	Washer (Lock) - Power Take-Off Clutch Hub Bolt 3/8 Sleeve - Power Take-Off Clutch	1 1		9N 9N	39-40 39-40
9N-717 9N-718	2.40	Support - Power Take-Off Shaft Bearing	1		9N	39-40
20428-S	.02	Bolt (Hex Head) - Power Take-Off Shaft Bearing Support 3/8 - 16 x 1-1/4	4		9N	39-40
34807-S	.20-C .01	Washer (Lock) - Power Take-Off Shift Stop 3/8	4		9N 9N	39-40 39-40
9N-719 79-7234	1.45 .02 .01	Rail - Power Take-Off Shift Spring - Power Take-Off Shifter Ball (Steel) - Power Take-Off	1		9N	39-40
353075-S 33800-S	.01	Nut (Hex) - Power Take-Off Shift	1		9N 9N	39-40
		Rail 3/8 - 24	1		9N	39-40

Part No.	Price	Part Name	Unit	Remarks	Туре	Year
						1
	POWER	TAKE-OFF PULLEY ATTACHM	ENT	(CONT'D)		
34807-S	.20-C	Washer (Lock)-Power Take-Off Shift				
	.01	Rail 3/8	1		9N	39-40
9N-720	.35	Fork - Power Take-Off Shift	1		9N	39-40
9N-721	1.80	Plate - Power Take-Off Shift	1		9N	39-40
21440-S7-8	.02	Bolt (Hex Head)-Shifter Plate Power				
21441-S7-8	.02	Take-Off 7/16 - 14 x .75 Bolt (Hex Head)-Side Cover and Brake		•••••	9N	39-40
ON 700		Sector 7/16 - 14 x 1.128	4		9N	39-40
9N-722 33800-S	.30	Stop Power Take-Off Shift Nut (Hex)-Power Take-Off Shift Stop	1	• • • • • • • • • • • • • • • • • • • •	9N	39–40
34807-S	.20-C	3/8 - 24	1		9N	39-40
34007-5	.01	Washer (Lock)-Power Take-Off Shift Stop 3/8	1		9N	39-40
9N-723	.40	Lever - Power Take-Off Shift				39-40
9N-724	.85	Washer - Power Take-Off	1			39-40
9N-725-A	7.00	Shaft - Power Take-Off		Before Tractor	214	39-40
	·		_	No. 7453	9N	39-40
9N-726	.75	Cap - Power Take-Off	1			39-40
9N-727	.35	Seal - Power Take-Off	1			39-40
N-728-A	.30	Case - Power Take-Off Seal	1	Before Tractor	211	3940
· · · · · ·				No. 7453	9N	39-40
N-728-B	.30	Case - Power Take-Off Seal	1	After Tractor		03-40
	F-1 -			No. 7452	9N	39-40
N-729	.03	Spring - Power Take-Off	1			39-40
N-730	.06	Guide - Power Take-Off Spring	1			39-40
N-731	.06	Ring - Power Take-Off Clamp	1		0.	39-40
N-732	.02	Ring (Snap)-Power Take-Off	1			39-40
N-733	1.40	Cover - Power Take-Off	- 1			39-40
21443-S7-8	.02	Bolt (Hex Head)-Power Take-Off		(
N 724		Housing Cover 7/16 - 14 x .94	4		9N	39-40
N-734	.40	Retainer - Power Take-Off	1		9N	39-40
N-735	.25	Sleeve - Power Take-Off	1 -		9N	39-40
N-737		Gear Assy Power Take-Off Driver .	1		9N	39-40
N-740 20875-S	4.00	Pulley - Power Take-Off	1		9N	39-40
20015-5	.02	Bolt (Hex Head)-Pulley To Power Take- Off Drive Shaft 7/16 - 20 x 1.00	4		9N	39–40
351436-57-8	.01	Washer (Lock)-Power Take-Off Pulley			314	39-40
N-743	1.05	7/16	_ 1	• • • • • • • • • • • • • • • • • • • •	9N :	39-40
01Y-1202	.45	Cone - Power Take-Off Gear Bearing . Cup - Power Take-Off Gear Bearing		• • • • • • • • • • • • • • • •		39-40
N-745	4.35	Gear - Power Take-Off Driven	_	• • • • • • • • • • • • • • • • • • • •		39-40
351505-S7-	.01	Washer (Flat)-Power Take-Off Pulley	1	• • • • • • • • • • • • • • • • • • • •	9N 3	39–40
8-18 33859-S	16	Driver Gear 5/8	1		9N :	39-40
33839-3	.06	Nut (Castle)-Power Take-Off Driving Gear 5/8-18	1		ON	20 40
	.75-M	Pin (Cotter)-Power Take-Off Driving	1	• • • • • • • • • • • • • • • • • • • •	9N 3	39–40
72035-S	.10-C	Gear 1/8 x 1 ^m	1		ON	20.40
	.03-X		· .	• • • • • • • • • • • • • • • • • • • •	9N 3	39–40
N-746	1.00	Shaft - Power Take-Off Pulley	1		9N 3	39–40
N-747	.05	Gasket - Power Take-Off Cover	_			39-40 39-40
N-749	.70	Seal - Power Take-Off Gear Bearing			9N)9- 4 0
N-750	.75	Oil	1	••••••••••	9N 3	39-40
		Oil	1 .		9N 3	39-40
V-752	.05 1	Cone and Roller AssyPower Take-Off			1.	
N-752		Cean Pilat Parati	- '		100	
N-752 N-753		Gear Pilot Bearing	1	• • • • • • • • • • • • • • • • • • • •	9N 3	39–40
1		Gear Pilot Bearing Cup - Power Take-Off Gear Pilot				
1	.30	Gear Pilot Bearing			9N 3	39-40 39-40 39-40

^{*} Not subject to regular discount.

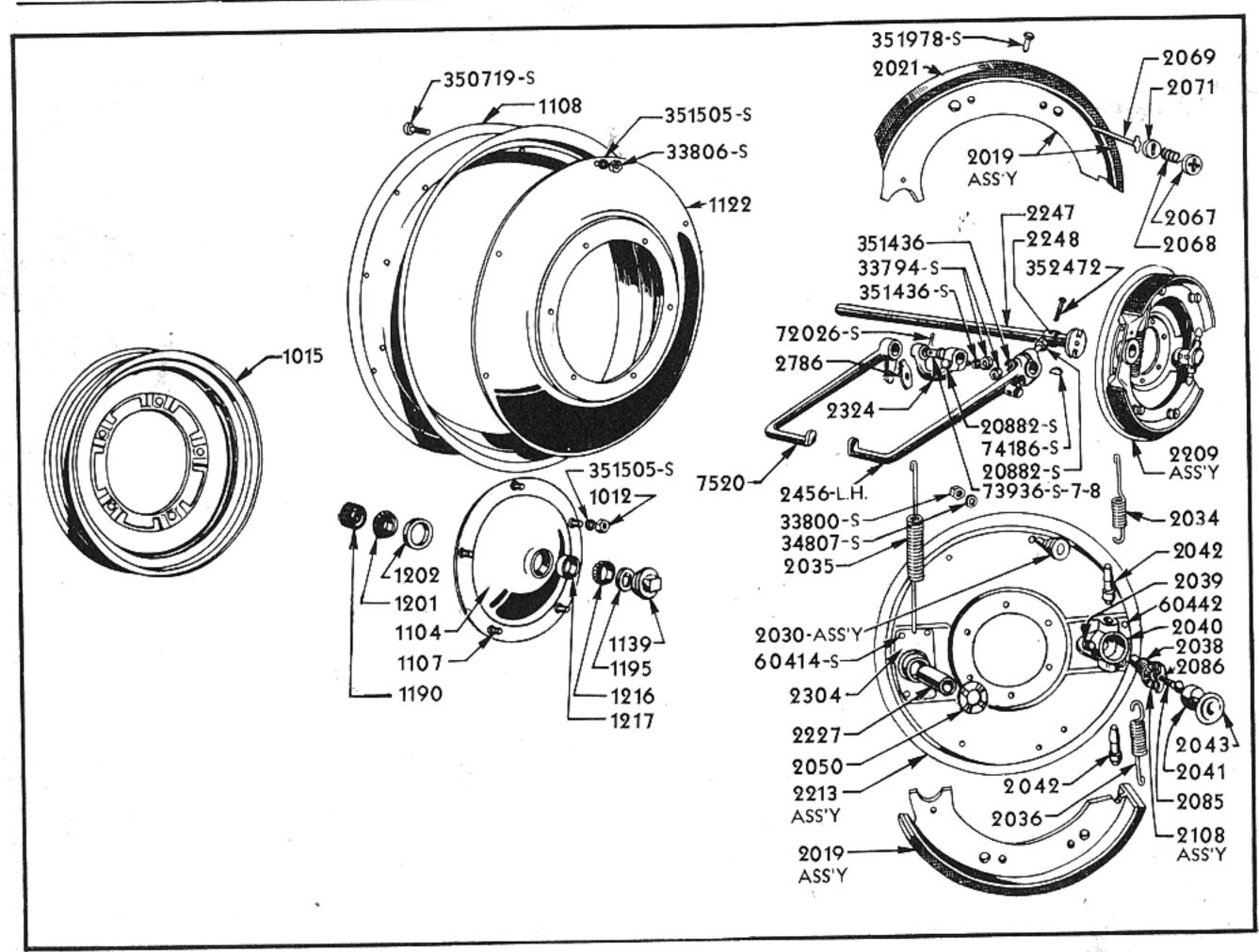
45

FORD TRACTOR PARTS PRICE LIST

Part No.	Price	Part Name	Unit	Remarks	Туре	Year
* .	POWER	TAKE-OFF PULLEY ATTACHME	ENT	(CONT'D)		
9N-760 9N-761 21443-S7-8	*29.00 3.20 .02	Power Take-Off and Pulley Assy Cover and Cup AssyPower Take-Off . Bolt (Hex Head)-Power Take-Off	15		9N	39-4 39-4 39-4
34808-S 9N-762	.45-C .01 11.00	Housing Cover 7/16 - 14 x .94 Washer (Lock)-Power Take-Off Housing Cover Bolt 7/16 Housing and Cups AssyPower Take-Off	4		9N 9N	39-4 39-4 39-4
9N-762 353064-S	.03	Housing and Cups AssyPower Take-Off Plug (Pipe)-Drain Plug 1/2"	1		9N	

WHEELS AND WHEEL HUBS

9N-1012 9N-1015 9N-1104 78-1107	.08 4.25 6.60 .04 8.75 **10.25	Nut - Wheel Bolt (Front and Rear) Wheel Assy Front Hub Assy Front Wheel Bolt - Wheel Hub (Front Wheels Only) Press Fit Rim and Band Assy Rear 8 x 32 Rim and Band Assy Rear 10 x 28	2 2 10 2	Optional	9N 9N 9N 9N	39-40 39-40 39-40 39-40 39-40
9N-1108-D	***10.25	Killi aliu Baliu Assy Real 20 % 20		Equipment	9N	39-40
350719S7-8	.05	Bolt (Round Head)-Rim to Disc 5/8 - 18	12		9N	39-40



FORD TRACTOR PARTS TRICE LIES						
Part No.	Price	Part Name	Unit	Remarks	Туре	Year
<u> </u>		WHEELS AND WHEEL HUBS (C	ONT	'D)		
					ON	39-40
33806-S7-8-18	\$.05	Nut (Hex)-Clamp to Disc Wheel 5/8			9N	39-40
351505-S7-	.01	Washer (Flat)-Rear Disc Wheel to Hub			ON	39-40
8-18		5/8	12			A 16
N-1117	.10	Bolt - Rear Wheel Disc to Brake Drum	1 .			39-40
N-1122-D	7.50	Disc - Wheel Rear 32 x 8.00			9N	39-40
N-1122-E	7.85	Disc - Rear Wheel 10 x 28	2	Optional		
				Equipment	9N	39-40
33806-57-8-18	.05	Nut (Hex)-Rear Axle to Rear Wheel				
		5/8	12		9N	39-40
351505-S7-	.01	Washer (Flat)-Rear Axle to Rear				
8-18		Wheel Bolt 5/8	12		9N	39-40
N-1126	3.55	Brake Drum			9N	39-40
N-1139	.75	Cap - Front Hub			9N	39-40
N-1190	.10	Cap - Front Hub Dust			9N	39-40
N-1195	.03	Washer - Front Hub Bearing Retainer.			9N	39-40
B-1201	1.00	Cone and Roller Assy Front Wheel				
D-1201	1.00	Inner Bearing	2		9N	39-40
D 1000	.40	Cup - Front Wheel Inner Bearing			9N	39-40
B-1202	.65	Cone and Roller Assy Front Wheel				
B-1216	.03	Outer Bearing	2		9N	39-40
D 1017	20	Cup - Front Wheel Outer Bearing			9N	39-40
B-1217	.30	cup = Fiont micci outer bearing				

BRAKES (See Illustrations on Pages 12-20)

	1	(Size IIIdstrations on ragos and				1
9N-2019	3.20	Brake Shoe and Lining Assy	4		9N	39~40
92Y-2021-B	1.00	Lining - Brake Shoe	4		9N	39-40
351978-S	10.	Rivet - Brake Lining to Brake Shoe .	60		9N	39-40
9N-2030	.20	Equalizer Assy Brake	2	• • • • • • • • • • • • • •	9N	39-40
33800-S7-8	.01	Nut (Hex)-Brake Eccentric 3/8 - 24 .	2	• • • • • • • • • • •	9N	39-40
34807-S	.20-C	Washer (Lock)-Brake Equalizer				00 40
	.01	Eccentric 3/8			9N	39-40
9N-2034	.05	Spring (Return)-Brake Shoe			9N	39-40
9N-2035	.10	Spring (Return)-Brake Shoe - Long	2		9N	39-40
9N-2036	.05	Spring (Return)-Brake Shoe Adjusting				
		Side Lower	2		9N	39-40
81T-2038	.20	Stem (Adjusting)-Brakes	2		9N	39-40
9N-2039	.04	Stud - Brake Shoe Retracting Spring				
		Adjusting Side	2		9N	39-40
9N-2040	.75	Bracket (Adjusting)-Brake	2		9N	39-40
60442-S	.30-C	Rivet (Round Head)-Brake Adjusting				
	.01	Bracket to Brake Plate	6		9N	39-40
9N-2041	.35	Wedge - Adjusting	2		9N	39-40
81T-2042	.25	Link - Brake Shoe	4		9N	39-40
9N-2043	.02	Cap - Brake Adjusting Bracket	2		9N	39-40
9N-2050	.80	Wedge (Operating)-Brake	2		9N	39–40
78-2067-C	.01	Cap - Brake Shoe Hold Down Spring	4		9N	39-40
78-2068-C	.01	Spring (Hold Down)-Brake Shoe	4		9N	39-40
9N-2069	.01	Pin (Hold Down)-Brake Shoe	8	* * * * * * * * * * * * * * * * * * * *	9N	39-40
78-2071	.01	Nut - Brake Shoe Hold Down Spring				
		Centralizer	4		9N	39-40
78-2085-A	.01	Pin - Brake Adjusting Stem Spring	2		9N	39-40
78-2086	.01	Spring (Index)-Brake Adjusting Stem.			9N	39-40
81T-2108	. 25	Spring Assy Adjusting Stem	2		9N	39-40
9N-2209	12.50	Brake Assy R.H	1		9N	39-40
9N-2210	12.50	Brake Assy L.H	1		9N	39-40
9N-2213	4.10	Brake Carrier Plate and Brackets				
		Assy. Right or Left	1		9N	39-40
9N-2227	.12	Bushing - Graphite	2		9N	39-40
,					200	- 07 A G L

^{*} Not subject to regular discount.

4

FORD TRACTOR PARTS PRICE LIST

Part No.	Price	Part Name	Unit	Remarks	Туре	Year
	-	BRAKES (CONT'D)				
9N-2247	\$ 3.95	Shaft - Brake	2		9N	39-40
9N-2248	.20	Collar - Brake Shaft	2		9N	39-40
352472-S7-8	.01	Pin - Brake Shaft Collar .120/.130	2		9N	39-40
9N-2304	.75	Braket - Brake Camshaft	2		9N	39-40
60414-S	.25-C	Rivet (Rount Head)-Brake Camshaft				
	.01	Braket 1/4 x 3/4	8		9N	39-40
9N-2324	1.90	Arm - Brake Pawl	1		9N	39-40
20882-S7-8	.04	Bolt (Hex Head)-Brake Pedals 7/16 -				
		20 x 2.25	1	• • • • • • • • • • • • • • • • • • • •	9N	39-40
33794-S7-8-18	.02	Nut (Hex)-Brake Pedal Bolt 7/16 - 20	1		9N	39-40
351436-S7-8	.01	Washer (Lock)-Brake Pedal to Brake				
		Shaft 7/16	1		9N	39-40
9N-2455	3.25	Pedal - Brake R.H			9N	39-40
9N-2456	3.25	Pedal - Brake L.H			9N	39-40
74186-S	.04	Key (Woodruff)-Brake Pedal 1/4 x				
		1-1/8	. 2		9N	39-40
20882-S7-8	.04	Bolt (Hex Head)-Brake Pedal 7/16 -	_			
		20 x 2.25	4		9N	39-40
33794-S7-8-18	.02	Nut (Hex)-Brake Pedal Bolt 7/16 - 20			9N	39-40
351436-S7-8	.01	Washer (Lock)-Brake Pedal 7/16		•••••	9N	39-40
78-2477	.07	Bushing - Brake Cross Shaft	1		9N	39-40
9N-2786	.35	Pawl - Brake	2		9N	39-40
73936-S7-8	.05	Pin (Clevis)-Brake Pawl L.H. 1/2 -	_			
		1-1/4	1		9N	39-40
74079-S7-8	.06	Pin (Clevis)-Brake Pawl R.H. 1/2 -	•) II	05 40
. 1075 57		2-5/8	1		9N	39-40
*,	(.75-M	2 3 3 3	•		J11	05-40
72026-S	10-C	Pin (Cotter)-Brake Pawl	2		9N	39-40
	.03-X	TIL (OUCCOL) DIGNO IGHT	~		214	05-40
9N-2796	.60	Sector - Brake	2		9N	39-40

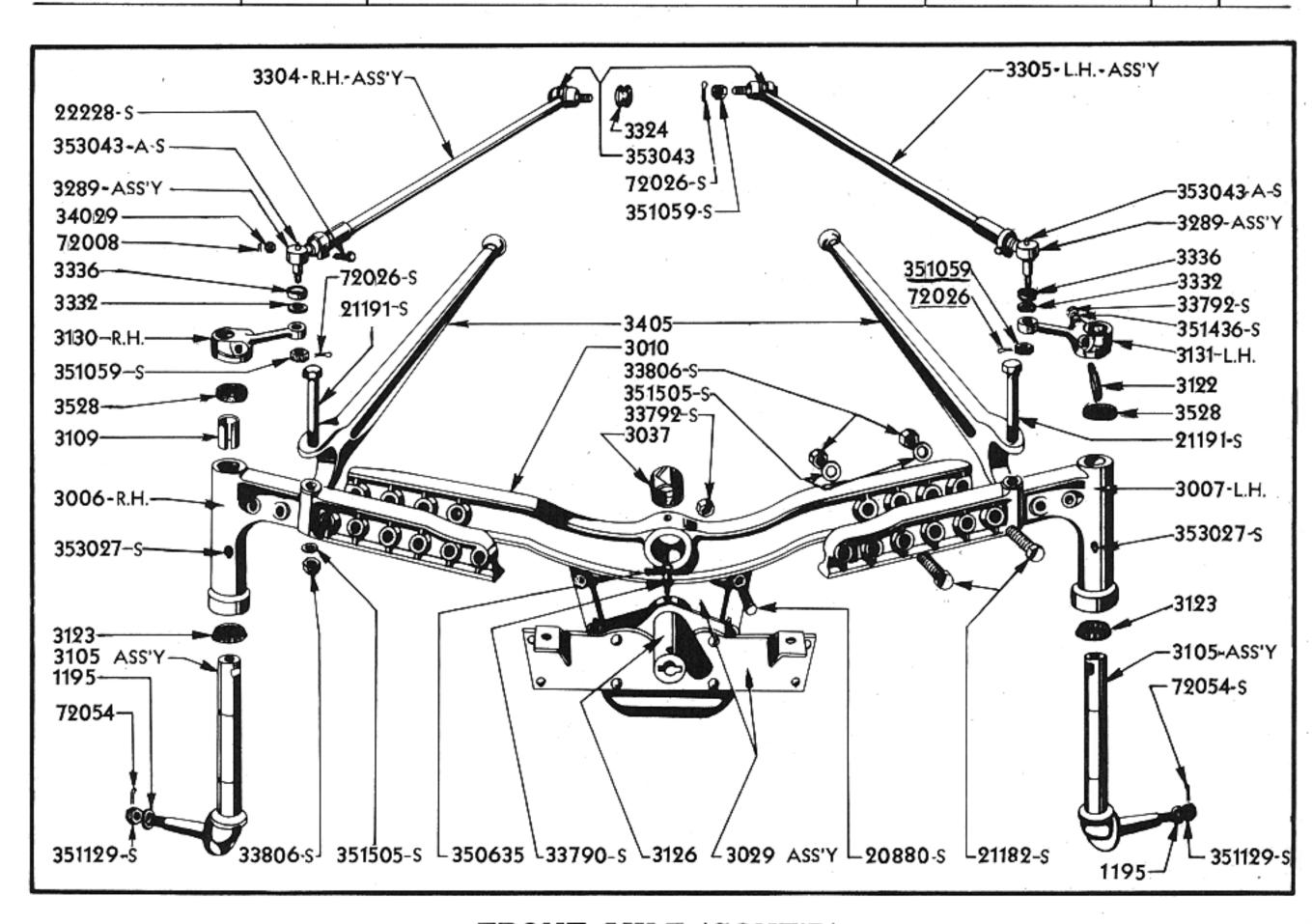
FRONT AXLE

, (1) 	1	·				
9N-3006	7.00	Axle - Front R.H. Half with Bushings	1		9N	39-40
9N-3007	7.00	Axle - Front L.H. Half with Bushings	1		9N	39-40
353027-A2-S7-8	.05	Fitting - Lubrication 1/8"	2		9N	39-40
9N-3010	5.75	Center - Front Axle	1		9N	39-40
9N-3029	9.35	Support Assy Front Axle	1		9N	39-40
9N-3037	.15	Bushing - Front Axle	1		9N	39-40
21182-S7-8	.20	Bolt (Hex Head) - Front Axle Center	-			
	·	to Half 5/8 - 18 x 2.875	4		9N	39-40
33806-S7-8-18	.05	Nut (Hex) - Front Axle Center to				
		Front Axle Half Bolt 5/8	4		9N	39-40
351505-S7	.01	Washer (Flat) - Front Axle Center to				
8-18		Front Axle Half Bolt 5/8	4		9N	39-40
20880-S7-8	.05	Bolt (Hex Head) - Front Axle Support				
		to Oil Pan 7/16 - 20 x 1.375	6		9N	39-40
33792-57-8	.02	Nut (Hex) - Front Axle Support 7/16				
		- 20	6		9N	39-40
9N-3105	11.00	Spindle Assy Front Axle	2		9N	39-40
351129-S	.07	Nut (Castle) - Front Axle Spindle				
		Assy. 3/4-16	2		9N	39-40
	1.50-M		_			
72054-S	{ .20−C	, , , , , , , , , , , , , , , , , , , ,	2		9N	39-40
	.05-X					
9N-3109	.20	Bushing - Spindle	4		9N	39-40
9N-3122	.15	Pin - Spindle Bolt Locking	2		9N	39-40
					,	

^{*} Not subject to regular discount.




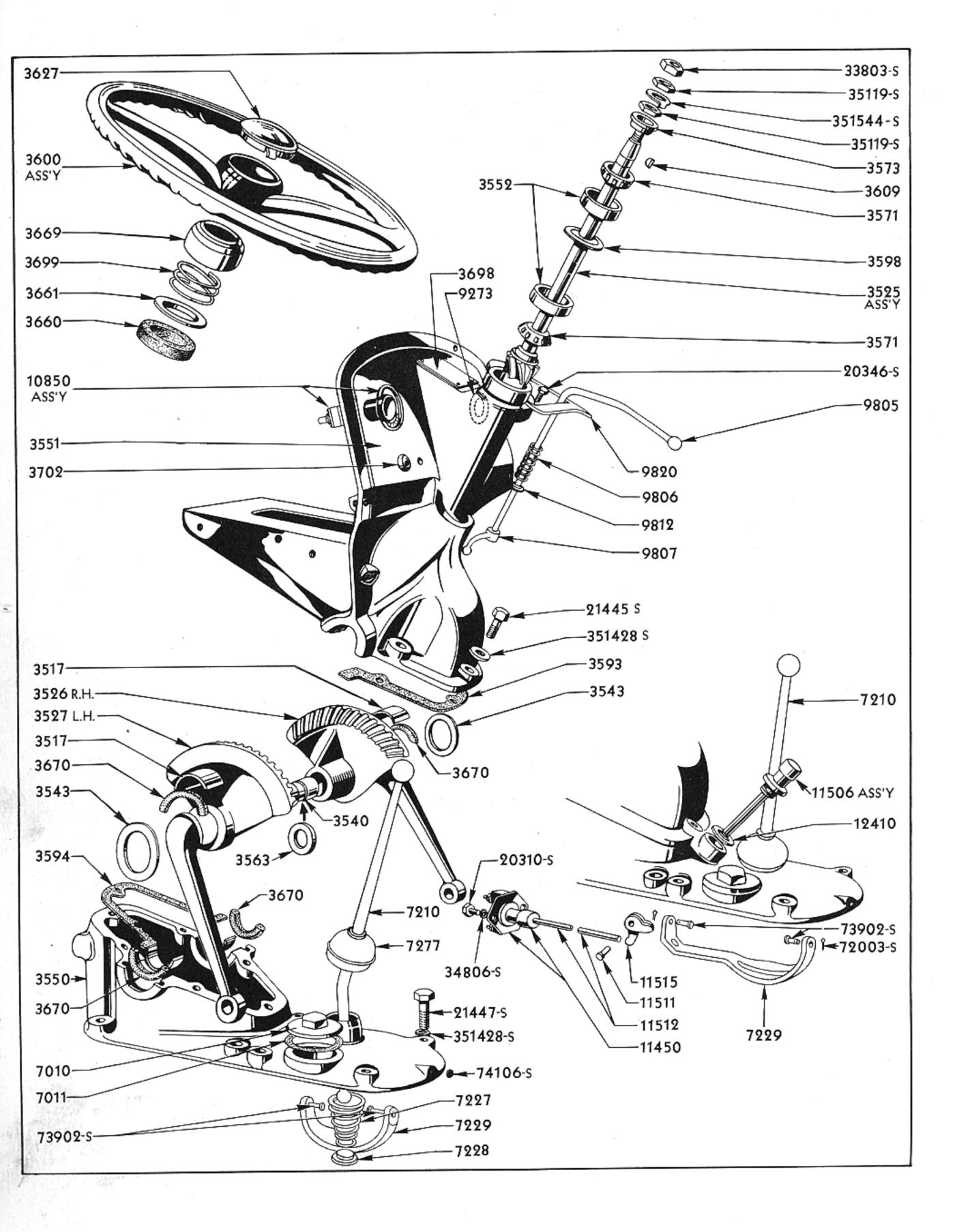
Part No. Price Part Name Unit Remarks Type Year



FRONT AXLE (CONT'D)

33792-S7-8-18	\$.02	Nut (Hex) - Front Axle Spindle Pin				
		7/16 - 20	2		9N	39-40
351436-S7-8	.01	Washer (Lock) - Front Axle Arm 7/16.	2		9N	39-40
9N-3123	.40	Bearing - Front Axle Spindle	2		9N	39-40
9N-3126	1.20	Pin - Front Axle	1		9N	39-40
350635-S7-8	.10	Bolt (Hex Head) - Front Axle Pin	1		9N	39-40
33790-S7-8	.02	Nut (Hex Head) - Axle to Axle				9.1
	1	Support 7/16 - 20	1		9N	39-40
9N-3130	2.85	Arm - Spindle R.H	1 .		9N	39-40
9N-3131	2.85	Arm - Spindle L.H	1		9N	39-40
78-3289	.95	Spindle Ball Joint Assy	2		9N	39-40
351059-S7	.03	Nut (Castle) - Spindle Ball Joint				
	1.	Assy	4		9N	39-40
	.75⊸M					
72026-S	10-C	Pin (Cotter) - Drag Link 1/8 x 7/8.	4		9N	39-40
	.03-X					
9N-3304	3.35	Link Assy Steering Drag R.H	1	4	9N	39-40
9N-3305	3.35	Link Assy Steering Drag L.H	1		9N	39-40
353043-A2	.03	Fitting (Lubrication) - Steering				
S7 -8		Drag Link	4		9N	39-40
9N-3324	.25	Cover Assy Dust	2		9N	39-40
78-3332	.02	Cover - Spindle Connecting Rod Ball		-4		
		Stud Dust	2		9N	39-40
78-3336	.01	Retainer - Steering Drag Link and				
		Tie Rod Grease	2		9N	39-40
22228-S	.04	Bolt - Steering Drag Link Clamp	2		9N	39-40
, .				3.153		





1		
(50.50)	122/113	
1000		
	-	

Part No.	Price	Part Name	Unit	Remarks	Туре	Year
	3	FRONT AXLE (CONT'D)				
34029-S	\$.02	Nut (Hex) - Steering Drag Link Clamp 5/16-24			9N	39–40
72008-S	.50-M .10-C .02-X	Pin (Cotter) - Steering Drag Link Clamp 1/16 x 5/8	2		9N	39-40
9N-3405	3.85	Rod - Front Radius	2	;	9N	39–40
21191-S7-8	. 20	Bolt (Hex Head) - Front Axle to Radius Rod 5/8 - 18 x 5.312	2		9N	39-40
33806-S7-8-18	.05	Nut (Hex) - Front Axle to Radius Rod Bolt 5/8	2		9N	39-40
351505-S7-	.01	Washer (Flat) - Front Axle to Radius			OM	20 40
8-18 9N-3440	.55	Rod Bolt 5/8			1	39-40 39-40
88523-S	.04	Stud (Screw) - Radius Rod Ball Cap	-		741	05-10
		7/16	4		9N	39-40
33792-S7-8	.02	Nut (Hex) - Radius Rod Ball Spacer			ON	20 40
351436-S7-8	.01	Cap 7/16 - 20	4		9N	39–40
002 100 - 51 - 0		Stud 7/16	4		9N	39-40
9N-3442	1.15	Spacer - Radius Rod Ball			9N	39-40
88398-S	.04	Stud (Screw)-Radius Rod Ball Spacer				
22522 48 4		7/16	2		9N	39-40
33792-S7-8	.02	Nut (Hex)-Radius Rod Spacer 7/16 -	,	, , , , , , , , , , , , , , , , , , , ,	OM	20 40
351.436\$7\$	0.7			• • • • • • • • • • • • • • • • • • • •	914	39-40
331430-31-6	.01	7/16			9N	39-40
351436~S7~8	.01	Washer (Lock)-Radius Rod Ball Spacer 7/16			9N 9N	

STEERING GEAR

9N-3501-A ■	*43.50	Steering Gear Assy. Less Instruments		:		
		and Throttle Control	1		9N	39-40
9N-3501-B ▲	*46.75	Steering Gear Assy. Less Instruments				
		and Throttle Control	1		9N	39-40
9N-3517	.30	Bearing - Steering Sector	4		9N	39-40
9N-3525	7.25	Shaft and Pinion - Steering Gear	1		9N	39-40
33803-S	.04	Nut (Hex Head)-Steering Wheel 5/8 -				100
		N.F. 3	1		9N	39-40
351119-S	.03	Nut (Hex)-Steering Shaft 13/16 - 28.			9N	39-40
351544-S	.03	Washer (Lock)-Steering Shaft .815 -	-			
		.820	1		9N	39-40
9N-3526	9.25	Sector - Steering Gear R.H			9N	39-40
9N-3527	9.25	Sector - Steering Gear L.H	1	The second second	9N	39-40
9N-3528	.02	Seal - Steering Arm Dust	1		9N	39-40
9N~3540	.60	Shaft - Steering Sector			9N	39-40
9N-3543	.12	Washer - Steering Sector Outer				11.
		Thrust	2		9N	39-40
9N-3550-A ■	*7.50	Housing - Steering Gear Lower	1		9N	39-40
9N-3550-B ▲	*7.50	Housing - Steering Gear Lower	1		9N	39-40
74106-S	.01	Plug (Expansion)-Steering Gear		*		
		Housing 5/16	1		9N	39-40
21447-S7-8	.03	Bolt (Hex Head)-Lower Steering				
		Housing to Transmission Housing		194		1
		7/16 - 14 x 1.5	6		9N	39-40
351428-S7-8	.01	Washer (Plain)-Lower Steering				
		Housing to Transmission Housing				
	:	7/16 - 1/8 x 29/32	6		9N	39-40
9N-3551-A ■	*14.00	Housing - Steering Gear Upper	1		9N	39-40
9N-3551-B ▲	*14.00	Housing - Steering Gear Upper	1		9N	39-40
				100404		12

^{*} Not subject to regular discount.



Part No.	Price	Part Name	Unit	Remarks	Туре	Year
		STEERING GEAR (CONT'D)				
21445-S7-8	\$.03	Bolt (Hex Head)-Upper to Lower Steering Gear Housing 7/16 - 14				
351428-S7-8	.01	x 1.62			9N	39-4
B-3552	.25	x 29/32	6		9N	39-4
9N-3563	.12	Lower	2	•••••	9N	39-4
		Thrust	1		9N	39-4
58-3571-A	.25	Roller Assy Steering Gear	2	• • • • • • • • • • • • • • • • • • • •	9N	39-4
9N-3573	.45	Cone - Steering Gear Bearing	2		9N	39-4
9N-3593-A ■	.01	Gasket - Steering Gear Housing-Rear.	1		9N	39-4
9N-3593-B ▲	.01	Gasket - Steering Gear Housing-Rear.	1		9N	39-4
9N-3594	.01	Gasket - Steering Gear Housing-Front	1		9N	39-4
9N-3598	.03	Retainer - Steering Column Oil			1	39-4
9N-3600	3.85	Wheel Assy Steering			9N	39-4
B-3609	.02	Key - Woodruff			9N	39-4
9N-3627	.70	Cap - Steering Wheel Center			9N	39-4
9N-3660	.05	Seal - Steering Column Dust	1		9N	39-4
9N-3661	.15	Retainer - Steering Column Seal			9N	39-4
9N-3669	.12	Cap - Steering Column			9N	39-4
9N-3670	.05	Packing - Steering Sector			9N	39-4
N-3685	.07	Key - Ignition Lock			9N	39-4
N-3686-B1	.85	Lock Cylinder Assy Ignition			9N	39-4
26456-S7-8	.40-C	Screw (Round Head)-Ignition Lock	-		711	
	.01	Cylinder Assy. 6/32 - 1/4	2		9N	39-4
351118-57-8	.05	Nut (Hex)-Ignition Lock Cylinder				
N 2600	0.5	Assy. 13/16		• • • • • • • • • • • • • • • • • • • •	9N	39-4
9N-3698	.05	Patent Plate - Ford	1		9N	39-4
92032-S19	.01	Screw (Round Head Drive)-Patent		7		
		Plate to Steering Gear Housing	,		037	20.4
W 3600	35	No. 4 x 3/16			9N	39-4
9N-3699	.35	Spring - Steering Column Dust Seal .	1.	•••••	9N	39~4
9N-3701	.05	Lens - Ignition Indicator Lamp		• • • • • • • • • • • • • • • • • • • •	9N	39-4
9N-3702	.70	Lamp Assy Ignition Indicator	1		9N	39-4

REAR AXLE

Paralle and the second		-				
9N-4000	*155.00	Rear Axle Assy	1		9N	39-40
9N-4005	*80.00	Axle Assy Rear-Less Hydraulic				
		Mechanism, Pump, Axle Shafts,				-
		and Brakes	1		9N	39-40
9N-4012-B \$	*14.00	Housing - Rear Axle R.H	1		9N	39-40
74121-S	.01	Plug (Expansion)-Rear Axle Housing				
		1-1/4	1		9N	39-40
9N-4013-B \$	*14.00	Housing - Rear Axle Shaft L.H	1		9N	39-40
21444-S7-8	.03	Bolt (Hex Head)-Rear Axle Housing to		,		
		Center Housing 7/16-14 x 1.562 .	21	,	9N	39-40
9N-4025	26.00	Housing - Center	1		9N	39~40
9N-4035	.18	Gasket - Rear Axle Differential				
		Housing	2		9N	39-40
9N-4129	.03	Gasket - Differential Housing (Rear)	1		9N	39-40
9N-4130	.05	Gasket - Axle Housing (Outer)	2		9N	39-40
9N-4131	.05	Gasket - Differential Housing Side .	2		9N	39-40
9N-4132	.45	Collar - Axle Shaft Bearing	2		9N	39~40
9N-4133	2.25	Retainer - Axle Shaft Bearing	2		9N	39-40
88113-S	.04	Stud (Screw)-Rear Axle Housing to				
		Bearing Retainer 7/16	12		9N	39~40
				-		

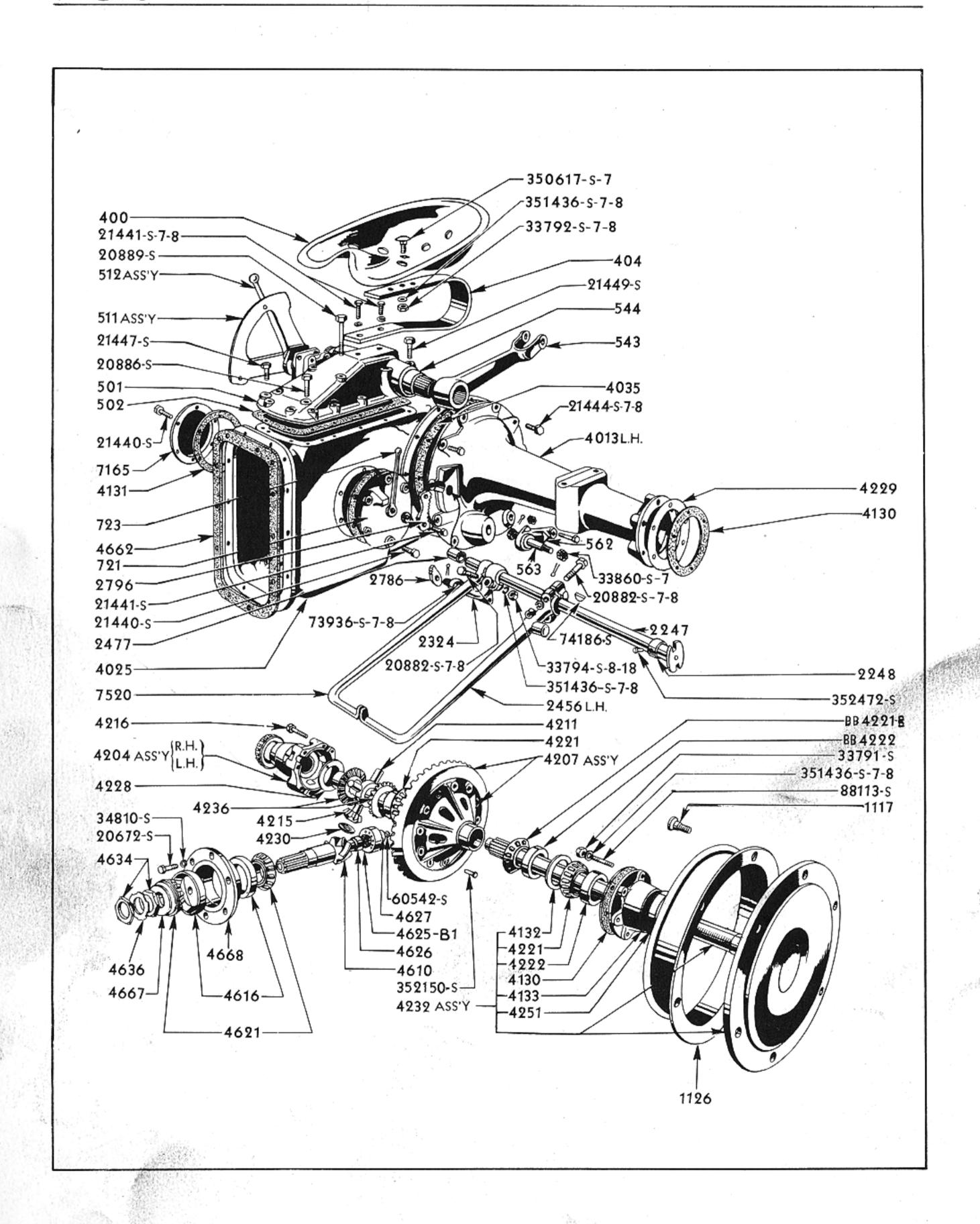
^{*} Not subject to regular discount.

A CO

TORD TRACTOR PARTS PRICE LIST						
Part No.	Price	Part Name	Unit	Remarks	Туре	Year
		REAR AXLE (CONT'D)				
33791-S18	\$.02	Nut (Regular)-Rear Axle Shaft Bearing Retainer to Axle Shaft				
351436-S7-8	.01	Housing 7/16-20	12		9N	39-40
9N-4150	.25	to Axle Shaft Housing 7/16 Trough Assy Differential Bearing	12		9N	39-40
011 410 5		Oil			9N	39-40
9N-4195	2.75	Spacer - Driving Gear Thrust Block .	1		9N	39-40
20388-S2	.02	Bolt (Hex Head)-Driving Gear Thrust Block Spacer to Rear Axle Center				
33800-S	.01	Nut (Hex)-Gear Thrust Block Spacer			9N	39-40
34807-S	.20-C	to Rear Axle Housing 3/8-24 Washer (Lock)-Thrust Block to Axle			9N	39-40
	.01	Housing Bolt 3/8	2		9N	39-40
9N-4201	*29.50	Differential Assy Rear Axle			-9N	39-40
9N-4203	*24.50	Gear and Pinion Assy Differential				
		(Matched Sets)			9N	39-40
9N-4204	11.35	Case Assy Differential		• • • • • • • • • • • • • • • • • • • •	9N	39-40
79-4210	14.25	Gear - Driving	1	• • • • • • • • • • • • • • • • • • • •	9N	39-40
352150-S	.03	Rivet (Round Head)-Driving Gear to				
		Differential Gear Case 7/16 -				
9N-4211	2.25	1-1/2	12	•••••		39-40
1T-4215	.70	Spider - Differential	1	• • • • • • • • • • • • • • • • • •		39-40
BB-4216-C	.15	Screw - Differential Gear Case	8	• • • • • • • • • • • • • • • • • • • •	9N	39-40
9N-4221	2.35	Cone and Roller Assy Rear Wheel .	2	• • • • • • • • • • • • • • • • • • • •	9N	39-40
BB-4221-B	2.50	Cone and Roller Assy Axle Shaft	4	• • • • • • • • • • • • • • • • • • • •	9N	39–40
bolivi.		Inner Bearing	2		9N	39-40
9N-4222	1.15	CupRear Wheel Bearing				39-40
BB-4222	1.35	Cup - Axle Shaft Inner Bearing			1	39-40
79-4228	.18	Washer - Differential Gear Thrust	2			39-40
9N-4229-A	.04	Shim - Rear Axle Bearing .003 Thick.	2			39-40
9N-4229-B	.04	Shim - Rear Axle Bearing .005 Thick.	2			39-40
9N-4229-C	.04	Shim - Rear Axle Bearing .010 Thick.	2			39-40
79-4230	.06	Washer (Thrust)-Differential Pinion.	4		9N	39-40
9N-4231	28.00	Axle Shaft and Brake Drum Assy. with Bearing, Retainer and Seal	1		9N	39-40
9N-4232	24.25	Axle Shaft with Bearing, Retainer, Seal and Studs	1		4	39-40
1T-4236	2.35	Gear - Differential	2			39-40
9N-4251	.60	Oil Seal - Rear Axle Bearing	2			39-40
9N-4605	4.00	Drive Shaft Assy	ī		15	39-40
79-4610	15.35	Pinion - Driving	1			39-40
BB-4614-B	4.50	Sleeve, Pin and Bearing Cups Assy Driving Pinion Bearing				39-40
BB-4615-B	3.75	Bearing Assy Driving Pinion				39-40
BB-4616-B	1.35	Cup - Driving Pinion Bearing				39-40
3B-4621-B	2.55	Cone and Roller Assy Driving Pinion Bearing				39-40
3B-4625-B1	1.30	Bearing Assy Driving Pinion Pilot	100			39-40
BB-4626-C	.50	Inner Race - Driving Pinion Pilot				
3B-4627	.03	Ring (Lock)-Driving Pinion Pilot	.	• • • • • • • • • • • • • • • • • • • •		39-40
60542-S	.45-C	Rivet (Round Head)-Driving Pinion			9N	39–40
			2	Chapter 57 5	ON	39-40
	.01	Bearing Retainer 1/4 x 1-1/2			the second second	16007767077
B-4634 B-4636	.01 .18 .04	Nut (Lock)-Driving Pinion Bearing Washer (Lock)-Driving Pinion Bearing			the second second	39-40

^{*} Not subject to regular discount.





-	_
,	

Part No.	Price	Part Name	Unit	Remarks	Type	Year
		REAR AXLE (CONT'D)				
9N-4662	\$.15	Gasket - Differential to Trans- mission Housing	1		9N	39-40
BB-4667	.30	Washer (Thrust)-Driving Pinion Bearing			9N	39-40
BB-4668-B	1.70	Sleeve - Driving Pinion Bearing	1		9N	39-40
20672-S	.04	Bolt (Hex Head)-Pinion Bearing				
34810-S	.01	Retainer to Housing 9/16-12 x 1-1/4	6		9N	3 9–40
		Retainer to Rear Axle Housing 9/16	6		9N	39-40

DRAWBAR

(See Illustration on Page 6)

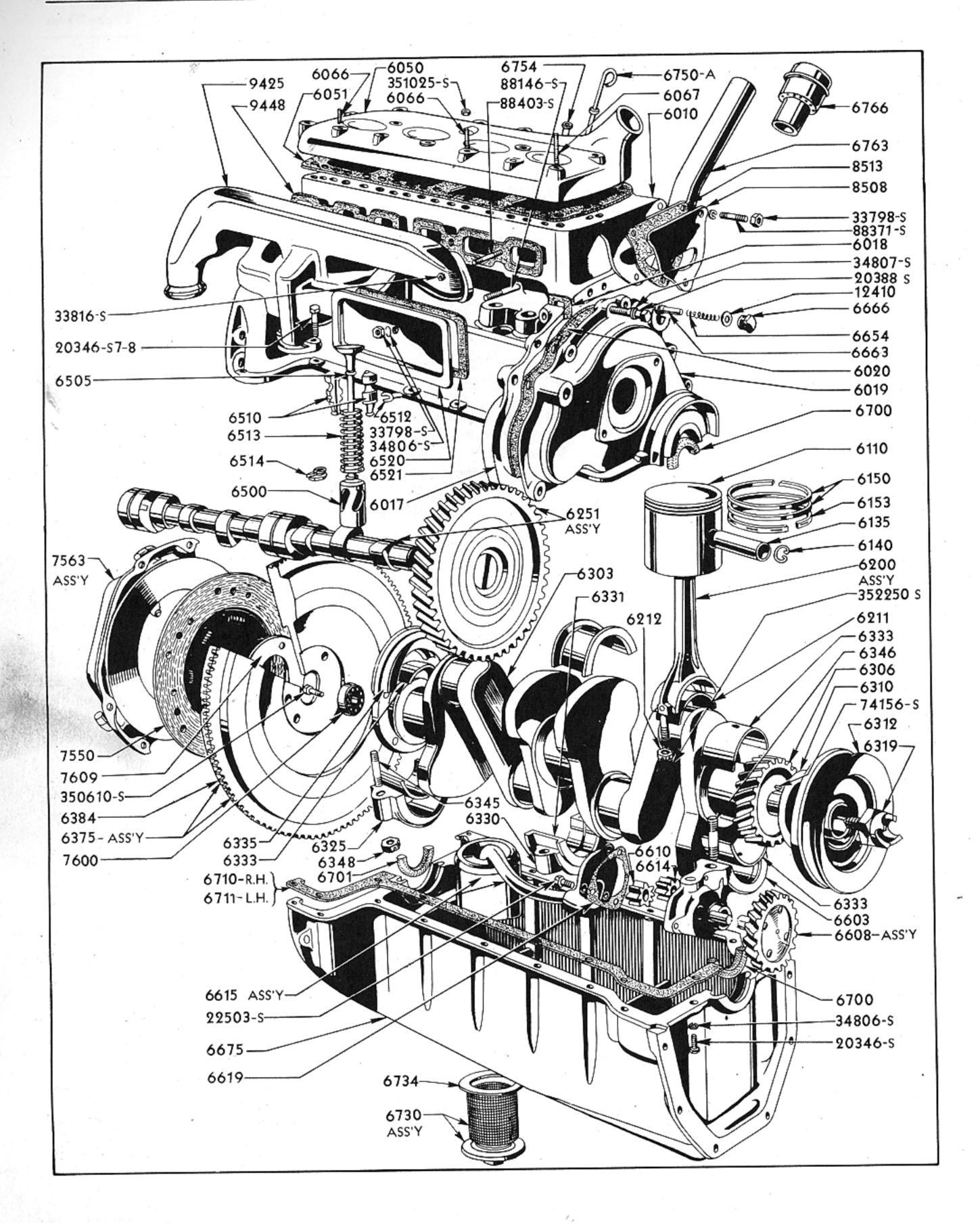
Drawbar	1		9N	39-40
Chain and Wedge Assy Drawbar	1		9N	39-40
Stay Assy Drawbar R.H	1		9N	39-40
Stay Assy Drawbar L.H	1		9N	39-40
Stay - Drawbar Upper	1		9N	39-40
Stay - Drawbar Lower	1		9N	39-40
Bolt (Hex Head)-Drawbar Stay 7/16 -				
1 '	4		9N	39-40
Nut (Hex)-Drawbar Stay Bolt 7/16-20.	4		9N	39-40
			38	- 6
7/16	4		9N	39-40
	Stay Assy Drawbar R.H	Stay Assy Drawbar R.H	Stay Assy Drawbar R.H. 1 Stay Assy Drawbar L.H. 1 Stay - Drawbar Upper 1 Stay - Drawbar Lower 1 Bolt (Hex Head)-Drawbar Stay 7/16 - 20 x 1.06 Nut (Hex)-Drawbar Stay Bolt 7/16-20 4 Washer (Special Plain)-Drawbar Stay 4	Stay Assy Drawbar R.H. 1 9N Stay Assy Drawbar L.H. 1 9N Stay - Drawbar Upper 1 9N Stay - Drawbar Lower 1 9N Bolt (Hex Head) - Drawbar Stay 7/16 - 20 x 1.06 4 9N Nut (Hex) - Drawbar Stay Bolt 7/16-20 4 9N Washer (Special Plain) - Drawbar Stay 9N

MUFFLER ASSEMBLY

			,			
9N-5230-A	2.40	Muffler Assy	1		9N	39-40
9N-5251	.65	Clamp - Muffler Inlet Pipe	2		9N	39-40
21477-S7-8	.03	Bolt (Hex Head) - Exhaust Pipe Clamp				to the second
		5/16-18 x 1-5/8	2		9N	39-40
33825-S7-8	.02	Nut (Hex)-Exhaust Pipe Clamp Bolt				
		5/16-18	2		9N	39-40
9N-5252	.35	Bracket and Clamp Assy Muffler	1		9N	39-40
20881-S	.03	Bolt (Hex Head)-Muffler Clamp to			, ,	
		Transmission Housing 7/16-20 x				1000
		1.56	1		9N	39-40
33792~S7~8	.02	Nut((Hex)-Muffler Clamp to Trans-				
		mission Housing 7/16-20	1		9N	39-40
351436-S7-8	.01	Washer (Lock)-Muffler Clamp to				
		Transmission Housing 7/16	1		9N	39-40
20426-S7-8	.01	Bolt (Hex Head)-Muffler Clamp 5/16-				
		18 x 1-1/4	1		9N	39-40
33797-S7-8	.01	Nut (Hex)-Muffler Clamp Bolt 5/16-18	1		9N	39-40
24224	.10-C	Washer (Lock)-Muffler Clamp Bolt				
34806-S	.01	5/16	1		9N	39-40
9N-5255	.35	Pipe (Outlet)-Muffler	1		9N	39-40
9N-5260	.08	Bracket - Muffler Outlet Pipe	1		9N	39-40
88523-S7-8	.04	Stud - Clamp to Rear Axle Housing				
		7/16	1		9N	39-40
33792-S7-8	.02	Nut (Hex)-Clamp to Rear Axle Housing				
		Stud 7/16	1		9N	39-40
20396-S7-8	.01	Bolt (Hex Head)-Muffler Outlet Pipe				44,66
		Bracket 5/16-18 x 1-1/16	1		9N	39-40
	.25-C	Washer (Lock)-Muffler Outlet Pipe				
34806-S7-8	.01	5/16	1	[9N	39-40

^{*} Not subject to regular discount.







Part No.	Price	Part Name	Unit	Remarks	Туре	Yea
		MUFFLER ASSEMBLY (CONT	[,D)			
33797-S7-8	\$.01	Nut (Hex)-Muffler Outlet Pipe Bracket Bolt 5/16-18	1		9N	39-4
9N-5290	.75	Shield Assy Exhaust Pipe	1		9N	39-4
9N5293	.08	Clamp - Exhaust Pipe Shield	1		9N	39-4
24327-S7-8	.01	Bolt (Hex Head)-Exhaust Pipe Shield Clamp 5/16-24 x 5/8	2		9N	39-4
34806-S	.10-C .01	Washer (Lock)-Exhaust Pipe Shield Assy. Bolt 5/16	2		9N	39-4

ENGINE

		ENGINE				
9N-6005	On	Engine Assy. (Less Transmission and				
	Request	Clutch)	1		9N	39–40
9N-6010	*46.00	Cylinder Block Assy. with Sleeves			037	20.40
OV 5011	¥105.00	and Bearing Caps	1		9N	39-40
9N-6011	*105.00	Cylinder Block Assy. with Pistons,	1		ON	39-40
74100 6	0.7	Connecting Rods and Valves	1	• • • • • • • • • • • • • •	9N	39-40
74120-S	.01	Plug (Expansion)-Rear of Cylinder Block 1-3/16	1		9N	39-40
74129-S	.01	Plug (Expansion)-Rear Camshaft Hole	•		311	39-40
14129-3	.01	2"	1		9N	39-40
88146-S	.03	Stud (Screw)-Valve Chamber Cover	•		241	05 .0
00140-5		5/16	2		9N	39-40
88371-S	.03	Stud (Screw)-Water Pump Housing to	_		2.1	
000/10		Cylinder Block 5/16	3		9N	39-40
88403-S	.04	Stud (Screw)-Manifold to Cylinder				
		Block 7/16	4		9N	39-40
9N-6017	2.15	Cover - Timing Gear Side			9N	39-40
9N-6018	.01	Gasket - Timing Gear Side Cover			9N	39-40
20388-S	.02	Bolt (Hex Head)-Timing Gear Cover				
		3/8 - 16 x 1	3		9N	39-40
34807-S	.20-C	Washer (Lock)-Timing Gear Cover Bolt	l .	• 1.		
	.01				9N	39-40
9N-6019-B	3.40	Cover - Cylinder Front	_		9N	39-40
B-17552	.02	Plug - Cylinder Front Cover	2		9N	39-40
9N-6020	.02	Gasket - Cylinder Front Cover	1		9N	39-40
20388-S	.02	Bolt (Hex Head)-Cylinder Front Cover				
		Plate 3/8 - 16 x 1	5		9N	39-40
34807-S	. 20-C	Washer (Lock)-Cylinder Front Cover				
	.01	Plate Bolt 3/8	ı		9N	39-40
9N-6022	.02	Gasket - Governor to Cylinder Timing				
		Gear Cover Side			9N	39-40
9N-6043	.03	Plug (Front)-Engine Block Oil Pipe .	_		9N-	39-40
9N-6050-B	7.50	Cylinder Head			9N	39-40
9N6051	.60	Gasket - Cylinder Head			9N	39-40
351025-S7-8	.03	Nut (Hex)-Cylinder Head Stud 7/16-20			9N	39-40
99A-6055	1.70	Sleeve - Cylinder Block	l.		9N	39-40
40-6057-B	. 20	Insert, Intake Valve	1		9N	39-40
52-6057-B	. 20	Insert, Exhaust Valve			9N	39-40
9N-6066	.03	Stud (Short)-Cylinder Head			9N	39-40
18-6066	.03	Stud (Medium)-Cylinder Head			9N	39-40
48-6067	.03	Stud (Long)-Cylinder Head		• • • • • • • • • • • • • • • • • • • •	9N 9N	39-40
9N-6100	4.35	Piston and Connecting Rod Assy	ł .		9N	39-40
99A-6110-A	1.60	Piston (Standard)		• • • • • • • • • • • • • • • • • • • •	9N	39-40 39-40
99A-6135-A 78-6140	.30	Pin - Piston			9N	39-40
78-6140 99A-6150-A	.12	Ring - Piston			9N	39-40
99A-6153-A	.15	Ring - Piston Oil Control			9N	39-40
9N-6200	2.75	Rod - Connecting Assy			9N	39-40
9N-6211	. 25	Liner - Connecting Rod Bearing			9N	39-40
						1

^{*} Not subject to regular discount.



Part No.	Price	Part Name	Unit	Remarks	Type	Year
		ENGINE (CONT'D)				
18-6212	\$.03	Nut - Connecting Rod	8		9N	39-40
352250-S	.03-X	Pin (Cotter)-Connecting Rod-Special.			9N	39-40
9N-6251	*5.50	Camshaft and Gear Assy	l _		9N	39-40
91A-6266	.03	Seal - Camshaft Rear Bearing			9N	39-40
9N-6303	19.50	Crankshaft			9N	39-40
48-6306	.90	Gear - Crankshaft			9N	39-40
74156-S	.04	Key (Woodruff) 1/4 x 1/8			9N	39-40
40-6310	.05	Slinger - Crankshaft Oil			9N	39-40
		_			9N	39-40
9N-6312	1.30	Pulley Assy Crankshaft	1 -	l	9N	39-40
B-6319-A	. 25	Ratchet - Crankshaft (Poor)		· · · · · · · · · · · · · · · · · · ·	9N	39-40
9N-6325	1.10	Cap - Crankshaft Bearing (Rear)				1
9N-6330	1.15	Cap - Crankshaft Bearing (Center)			9N	39-40
9N-6331	.90	Liner - Main Bearing (Center)			9N	39-40
9N-6333	40	Liner - Main Bearing Front and Rear.	4		9 N	39-40
91A-6335	.20	Seal - Crankshaft Rear Bearing Oil .	1		9N	39-40
9N-6345	.10	Stud (Short)-Main Bearing Cap	5		9N	39-40
9N6346	.10	Stud (Long)-Main Bearing Cap	1		9N	39-40
B-6348	.05	Nut (Castle) 1/2 - 20 Special	6		9N	39-40
9N-6375	7.00	Fly Wheel and Ring Gear Assy	_		9N	39-40
9N-6380	5.00	Flywheel - (Only)			9N	39-40
350610-S	.05	Bolt (Hex Head)-Flywheel to Crank-	_			
220010-2	.03	shaft 7/16 - 20 .88	4		9N	39-40
OV. 6204	1 00	•			9N	39-40
9N-6384	1.20	Gear - Flywheel Starting			9N	39-40
B-6387	.03	Dowel - Flywheel to Crankshaft	4		914	39-40
18-6397	.03	Dowel - Cylinder Block to Trans-	١.		0.17	20 40
		mission and Front Cover	l _		9N	39-40
18-6500-A4	.30	Push Rod - Valve	ı		9N	39-40
9N-6505	.50	Valve - Exhaust	4		9N	39-40
40-6505-B	.50	Valve - Intake	4		9N	39-40
40-6510-A	.30-Pr.	Bushing - Valve Guide	16		9N	39-40
40-6512	.02	Retainer - Valve Guide Bushing	8		9N	39-40
78-6513	.15	Spring - Valve	8		9N	39-40
40-6514-B	.03	Retainer - Valve Spring			9N	39-40
9N-6520	. 20	Cover - Valve Chamber	I -			39-40
9N-6521	.10	Gasket - Valve Chamber Cover	l _		9N	39-40
3 W00 1 D1	.03	Stud (Screw)-Valve Chamber Cover	1			
88146-S	.03		2		9N	39-40
	0.1	5/16			037	39-40
33798-S	.01	Nut (Hex)-Valve Chamber 5/16 - 24	2		911	39-40
34806-S	.10-C	1	_		ONT	20 40
	.01	Stud 5/16				39-40
9N-6603	2.95	Body Assy Oil Pump	1		9N	39-40
9N-6608	2.20	Drive Gear and Shaft Assy Oil				
		Pump	1		9N	39-40
52-6610-B	45	Gear - Oil Pump Driven	I -		9N	39-40
9N-6612	.08	Bushing - Oil Pump Body	1		9N	39-40
52-6614-B	.45	Gear - Oil Pump Driving	1		9N	39-40
9N-6615	2.65	Screen Cover Assy Oil Pump	1 -		1	39-40
22503-S	.07	Bolt (Hex Head)-Oil Pump Cover 1/4 -	1			
22303-3		20 x 5/8 Drilled	I .		9N	39-40
07.5510	0.1		_		1	39-40
9N-6619	.01	Gasket - Oil Pump Cover	1 -			39-40
9N-6654	.08	Spring - Oil Relief Valve	I -			1
01A-6663	.02	Plunger - Oil Relief Valve	1 4			39-40
68-6666	.08	Nut - Oil Relief Valve				39-40
9N-6675	17.75	Pan - Oil	1		9N	39-40
B-6700	.06	Packing - Oil Pan and Cylinder Front				
· ·		Cover			9N	39-40
ı	.07	Packing - Oil Pan Rear	2		9N	39-40
91A-6701			1 .	1		120 40
91A-6701 9N-6710		Gasket - Oil Pan R.H	1		9N	139-40
9N-6710	.12	Gasket - Oil Pan R.H	1 -	1		39-40
		Gasket - Oil Pan R.H	1 -			1

^{*} Not subject to regular discount.



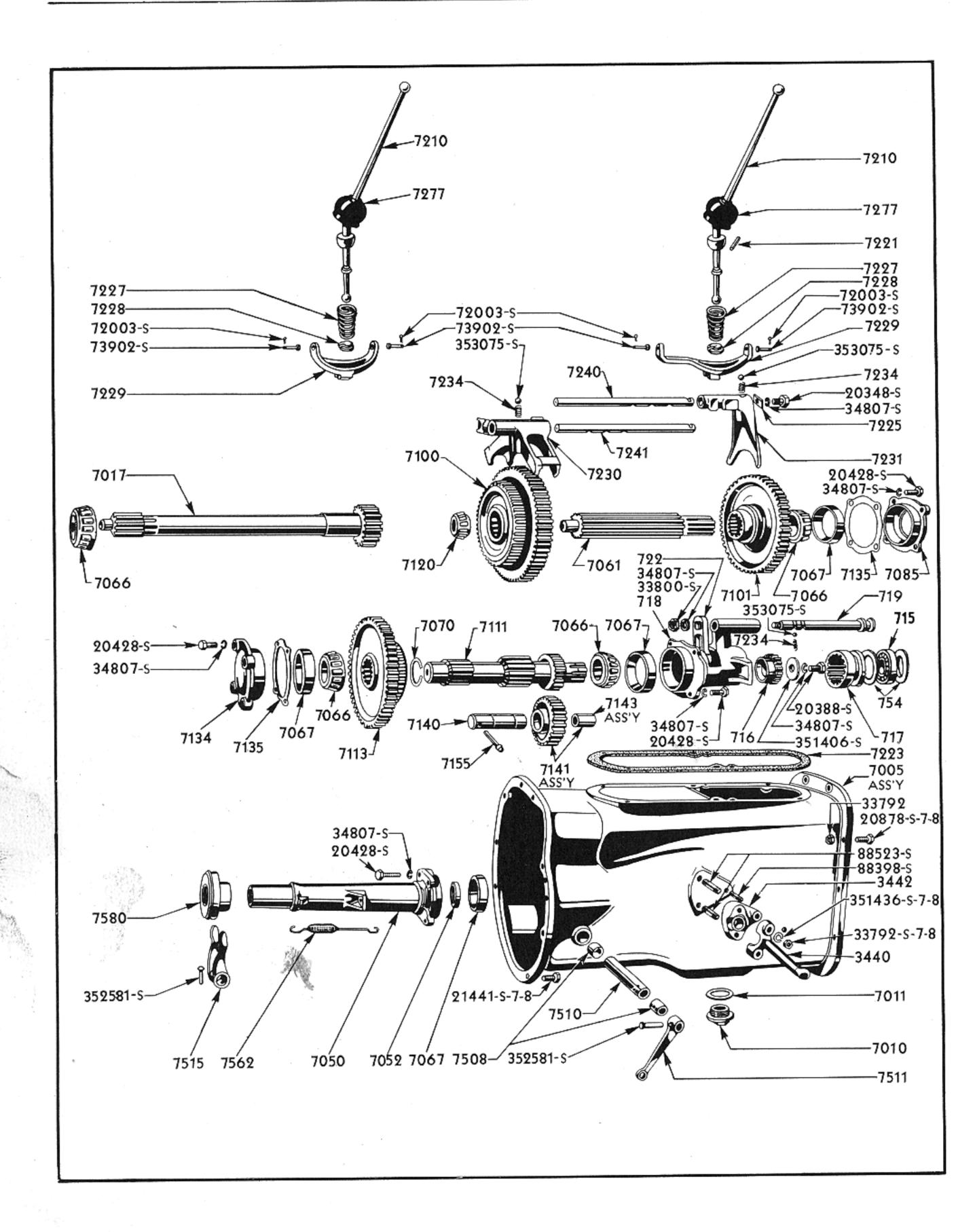
Part No.	Price	Part Name	Unit	Remarks	Туре	Year
		ENGINE (CONT'D)				
34806-S	\$.10-C	Washer (Lock)-Engine Pan to Block Bolt 5/16	16		9N	39-40
9N-6730	1.70	Plug and Screen Assy Oil Drain	ı		9N	39-40
91A-6734	.04	Gasket - Drain Plug	L		9N	39-40
9N-6750-A	.10	Indicator - Oil Level			9N	39-40
9N-6754	.15	Tube - Oil Level Indicator	1		9N	39-40
9N-6763	.45	Pipe Assy Oil Filler	1		9N	39-40
9N-6766	.30	Cap Assy Oil Filler			9N	39-40

TRANSMISSION

		TRANSMISSION				
9N-7000	*62.00	Transmission Assy	1		9N	39-40
21441-S7-8	.02	Bolt (Hex Head)-Transmission Housing			7.1	0,540
		to Engine Assy. 7/16 - 14 x 1.128	1		9N	39-40
20878-S7-8	.03	Bolt (Hex Head)-Transmission to				0
	'''	Center Housing 7/16 - 20 x 1.25.	9		9N	39-40
33792-S7-8	.02	Nut (Hex)-Transmission to Center				05
	1	Housing Bolt 7/16 - 20	9		9N	39-40
9N-7005	21.25	Case Assy Transmission	_		9N	39-40
9N-7010	1.30	Plug (Drain)-Transmission	ı		9N	39-40
9N-7011	.02	Gasket - Transmission Drain Plug	l		9N	39-40
9N-7017-A	3.80	Gear - Transmission Main Drive	1		9N	39-40
9N-7020	.06	Tube (Short)-Transmission Oil Level	_			"
		Indicator	1		9N	39-40
9N-7021	.20	Tube (Long)-Transmission Oil Level	_		7.1	05-40
J. 1041	1 .20	Indicator	1		9N	39-40
9N-7050	1.90	Retainer - Transmission Main Drive	_		J.,	03-40
211 7000	1.50	Gear Bearing	1		9N	39-40
20428-S	.02	Bolt (Hex Head)-Transmission Re-	1		511	39-40
20-20-5	.02	tainer	4		9N	39-40
	20_C	Washer (Lock)-Transmission Retainer	. 7	• • • • • • • • • • • • • • • • • • •	311	39-40
34807-S	.01	Bolt 3/8	1		9N	39-40
78-7052	.35	Seal (Oil)-Transmission Main Drive	-7		911	39-40
10-1034	.55	Gear Bearing	1		9N	39-40
9N-7061	3.45	Shaft (Main)-Transmission			9N	39-40
9N-7066	1.25	Cone and Roller Assy Transmission			, 9IN	39-40
311-7 000	1.23	Main and Countershaft Bearing			9N	39-40
9N7067	.70	Cup - Transmission Main and Counter-		•••••	914	39-40
3N~7007	.70	1 -			ON	39-40
9N-7070	.05	shaft Bearing	. 4		9N	39-40
511-7070	.03	shaft	1		9N	39-40
9N-7085	.90	Retainer - Transmission Main Shaft	1		914	39-40
5[4-7003	.90)	1		ON	39-40
20428-S	.02	Bearing Bolt (Hex Head)-Transmission	1		9N	39-40
20420-5	1 .02	Retainer 3/8-16 x 1-1/4	4		ON	39-40
,	.20-C	Washer (Lock)-Transmission Retainer	4		9N	39-40
34807-S	.01		4		OM	20 40
9N-7100	7.25	Bolt 3/8	4		9N	39–40
914-7100	7.25	,	1		OM	20 40
9N-7101	5.25	High	1		9N	39-40
911-7101	5.45	and Reverse	1		ON	20 40
9N-7111	4.45	Countershaft - Transmission	1			39-40
9N-7111 9N-7113-A	6.15	Gear - Transmission Countershaft	1		9N	39-40 39-40
9N-7113-A 9N-7120	1.20	. 1		1841/1894	9N	ı
9N-7134	1	Bearing Assy Transmission Pilot .			911	39-40
311-1134	.85	Retainer - Transmission Countershaft		2. 1 1 1 1 1 1 1 1 1 1 1 1 1 1 1 1 1 1 1	OM	20 40
20420 6	00	Bearing	1		9N	39-40
20428-S	.02	Bolt (Hex Head)-Transmission	4		OM	20 40
	20.0	Retainer 3/8-16 x 1-1/4	4		9N	39-40
34807-S	. 20-C	Washer (Lock)-Transmission Retainer	4		ON	20 40
	.01	Bolt 3/8	4		9N	39-40

^{*} Not subject to regular discount.





0.5	-

	10.	KD IKACIOK PAKIS PKI	OL.	пот	Gamel	
Part No.	Price	Part Name	Unit	Remarks	Туре	Year
		TRANSMISSION (CONT'D)				-
		·				
9N7135A	\$.03	Shim - Transmission Bearing Retainer .003	12		9N	39-40
9N-7135-B	.03	Shim - Transmission Bearing	14			05-40
		Retainer .004	2		9N	39-40
9N-7135-C	.03	Shim - Transmission Bearing Retainer .007	2		9N	39-40
9N-7135-D	.03	Shim - Transmission Bearing	~		"	
		Retainer .010	_		9N	39-40
9N-7137	.15	Indicator (Oil Level)-Transmission .	1	• • • • • • • • • • • • • • • • • • • •	9N	39-40
9N-7140	.50	Shaft - Reverse Idler Gear		• • • • • • • • • • • • • • • • • • • •	9N	39-40
9N-7141	2.35	Gear and Bushing AssyReverse Idler			9N	39-40 39-40
9N-7143	.30	Bushing - Transmission Idler Gear			9N	39-40
9N-7155	.05	Pin (Retaining)-Transmission Reverse	_		ON	39-40
AV #16#	0.5	Idler Shaft	_			39-40
9N-7165	.85	Cover - Center Housing Side			9N	39-40
21440-S7-8	.02	Bolt (Hex Head)-Differential Housing			9N	39-40
01441 07 0		Cover (Side) 7/16 - 14 x .75			911	39-40
21441-S7-8	.02	Bolt (Hex Head)-Differential Housing			9N	39-40
01/ 7010	1.05	Side Cover 7/16 - 14 x 1.128				39-40
9N-7210	1.85	Lever (Shift)-Transmission Gear	_			39-40
9N-7221	.02	Pin - Gear Shift Lever			9N	39-40
9N-7223	.12	Gasket - Gear Shift Housing			1	39-40
9N-7225	.04	Plate - Gearshift Fork Rod	1		9N	39-40
20348-S	.02	Bolt (Hex Head)-Shift Rod Anchor 3/8 x 3/4	1		9N	39-40
	.20-C	Washer (Lock)-Shift Rod Anchor Bolt			7.1	05-10
34807-S	.01	3/8	1		9N	39-40
9N-7227	.07	Spring - Shifter Lever			9N	39-40
9N-7228	.20	Seat - Gear Shift Lever Spring				39-40
9N-7229-A ■	.70	Lock - Gear	l _			39-40
9N-7229-B ▲	.20	Lock - Gear				39-40
73902-S	.01	Pin (Clevis)-Steering Gear 3/8 x 1 .			9N	39-40
10302-5	(.50-M	Pin (Cotter)-Drag Link Clamp 1/16 x	_			,
72003-S	10-C	1/2"	2		9N	39-40
	.02-X					
9N-7230-A ■	2.00	Fork (Shifter)-Transmission Low and				
		High Gear	1		9N	39-40
9N-7230-B ▲	3.55	Fork (Shifter)-Transmission Low and			į .	
		High Gear	1		9N	39-40
9N-7231-A ■	1.70	Fork (Shifter)-Transmission Second				
		and Reverse	1		9N	39-40
9N-7231-B ▲	2.35	Fork (Shifter)-Transmission Second				
		and Reverse	1		9N	39-40
79-7234	.02	Spring - Shifter Fork				39-40
353075-S	.01	Ball (Steel)-Transmission Shifter				
		Fork 3/8 dia	2	****	9N	39-40
9N-7240	.70	Rod - Transmission Selector R.H	1			39-40
9N-7241	.70	Rod - Transmission Selector L.H	1		9N	39-40
9N-7277	.15	Seal (Dust)-Gear Shift Lever	1		1	39-40
9N-7334	.50	Rod Assy Clutch Release	1		9N	39-40
33800-S	.01	Nut (Hex)-Clutch Release Rod 3/8-24.	1		9N	39-40
97013-S	.15	Clevis (Adjustable)-Clutch Release		The state of the s		A (*)
		Rod 3/8-24	1		9N	39-40
9N-7503	.95	Shaft and Arm Assy Clutch Release	1		9N	39-40
9N-7508	.10	Bushing - Clutch Pedal	1	100 J	1	39-40
40-7508	.07	Bushing - Clutch Release Shaft	1		d. Name 2	39-40
B-7510	.60	Shaft (Release)-Clutch	1		4 2	39-40
353027-A2-						,
S7-8	.05	Fitting (Lubrication)-Clutch Release	1			
		Shaft 1/8			9N	39-40
						1.00

^{*} Not subject to regular discount.



			<u> </u>	1101		
Part No.	Price	Part Name	Unit	Remarks	Туре	Year
		TRANSMISSION (CONT'D)				
9N-7511	\$.25	Arm - Clutch Release Shaft	1		9N	39-40
352581-S7-8	.01	Pin (Special Flat Head)-Clutch				
		Release Shaft to Arm 5/16 x	,			20 40
48-7515	.40	I-1/2 Fork - Clutch Release Shaft			9N 9N	39-40 39-40
352581-S7-8	.01	Pin (Special Flat Head)-Clutch	•	• • • • • • • • • • • • • • • • • • •	311	39-40
		Release Shaft to Fork			9N	39-40
9N-7520	1.95	Pedal - Clutch			9N	39-40
9N-7530	.65 [.75_M	Rod and Yoke Assy. (Release)-Clutch. Pin (Cotter)-Clutch Rod Clevis 1/8 x			9N	39-40
72010-S	10-C	5/8			9N	39-40
	.03-X	_,	_			
73912-S 7- 8	.04	Pin (Clevis)-Clutch Pedal 3/8 x				
40-7549	45	1-1/16		••••••	9N	39-40
351926-S	.45 .30-C	Facings - Clutch Disc		• • • • • • • • • • • • • • • • • • • •	9N	39-40
	.01	5/32 x 3/16			9N	39-40
91A-7550	3.60	Disc Assy Clutch			9N	39-40
60006-S	.10-C	Rivet (Flat Head)-Clutch Disc Assy.				
ON 7561	.01	5/32 x 3/16		• • • • • • • • • • • • • • • • • • • •	9N	39-40
9N-7561 9N-7562	.65 .07	Hug - Clutch Release Bearing Spring - Clutch Release Bearing		• • • • • • • • • • • • • • • • • • • •	9N	39-40 39-40
48-7563	4.75	Pressure Plate and Cover Assy.	4		9N	39-40
,		Clutch	1		9N	39-40
350433-S	.01	Screw (Hex Head)-Clutch to Flywheel				:
	10.0	5/16 - 18 x 1	6	• • • • • • • • • • • • • • • • • • • •	9N	39–40
34806-S	.10-C .01	Washer (Lock)-Clutch to Flywheel Bolt 5/16	6		9N	39-40
78-7580	1.60	Bearing Assy Clutch Release	1		9N	39-40
B-7600-A	1.25	Bearing - Clutch Pilot	1		9N	39-40
B-7609	.04	Retainer - Flywheel Dowel			9N	39-40
Contraction I.						

RADIATOR AND GRILLE

				j .		1
9N-8005	22.00	Radiator Assy	1		9N	39-40
21442-S8	.03	Bolt (Hex Head)-Radiator to Support				
		7/16-14 x 1.375	2		9N	39-40
351436-S8	.01	Washer (Lock)-Radiator to Support				
		Bolt 7/16	2		9N	39-40
9N-8100	.80	Cap Assy Radiator	1		9N	39-40
9N-8115	.12	Cock (Drain)-Radiator	1		9N	39-40
40-8125	.02	Anti-Squeak - Radiator to Bracket			9N	39-40
9N-8206-B	*8.25	Grille - Radiator			9N	39-40
20327-S8	.01	Bolt (Hex Head)-Grille to Support				
		5/16-24 x 5/8	2		9N	39-40
33798-S8	.01	Nut (Hex)-Grille to Support 5/16-24.	2		9N	39-40
34806-S8	.25-C					
	.01	Washer (Lock)-Grille to Support 5/16	2		9N	39-40
9N-8215	.25	Ornament - Radiator	1		9N	39-40
33795-S8	.01	Nut (Hex)-Name Plate to Grille				
100	·	1/4-20	1		9N	39-40
350835-S	.01 🐧	Nut (Speed)-Name Plate to Grille			9N	39-40
9N-8260	. 20	Hose - Radiator			9N	39-40
9N-8286	.55	Hose - Radiator Outlet to Water Pump			9N	39-40
60-8287	.04	Clamp Assy Radiator Hose			9N	39-40
	.55-C	Screw (Round Head)-Hose Clamp Assy.	•			
27153-S	.01	No. 10-32 x 1-1/8	4		9N	39-40
	.20-C	Nut (Square)-Hose Clamp Assy. Screw			J.,	
34141-S	.01	No. 10-32	4		9N	39-40
		10. 10-32	7	• • • • • • • • • • • • • • • • • • •	214	39-40
1,000 1000				1		



Type | Unit Part Name Part No. Remarks Year Price 16651 -8100 ASS'Y -16938 16625 -63333-S 60894·S-7-87 16656 34805-S-8 16600-33795-S-8 8215 8560 20327-S-8 8512 -16612 34806-S-8 8507 33798-S-8 8513 700382 34806-S 16618 R.H. 8287 16619 L.H. 8260 20318-S -8287 -8575 8530-8508 8572 8606 8573 8600 A 8505-34805 S 8524 8206-8287-8557 33798-S-8-8620 -8574 34806-S-8-34141-S 20327-S-8 8576 20325-S-8 20311-S-8-8286 27153-S-34806-S-8 33797-S-8-05 34806 S 8005-ASS'Y-33798-S-8 8125-34706-s 351436-S-8287-8430 21442-S-8-

RADIATOR AND GRILLE (CONT'D)

		· · · · · · · · · · · · · · · · · · ·				
9N-8430-B	\$.06	Support - Radiator Grille Lower	2		9N	39-40
20347-S8	.01	Bolt (Hex Head)-Grille Bracket to Radiator Bracket 5/16-24 x 3/4.	4		9N	39-40
33798-S8	.01	Nut (Hex)-Grille Bracket to Radiator				
		Bracket Bolt 5/16-24	4		9N	39-40
34706-S8	.01	Washer (Flat)-Grille Bracket to				
		Radiator Support 5/16	4		9N	39–40
	.25	C Washer (Lock)-Grille Bracket to				
34806-S8	.01	Radiator Support Bolt 5/16	4		9N	39-40
74-700382	.25	Pad - Weather	1		9N	39-40

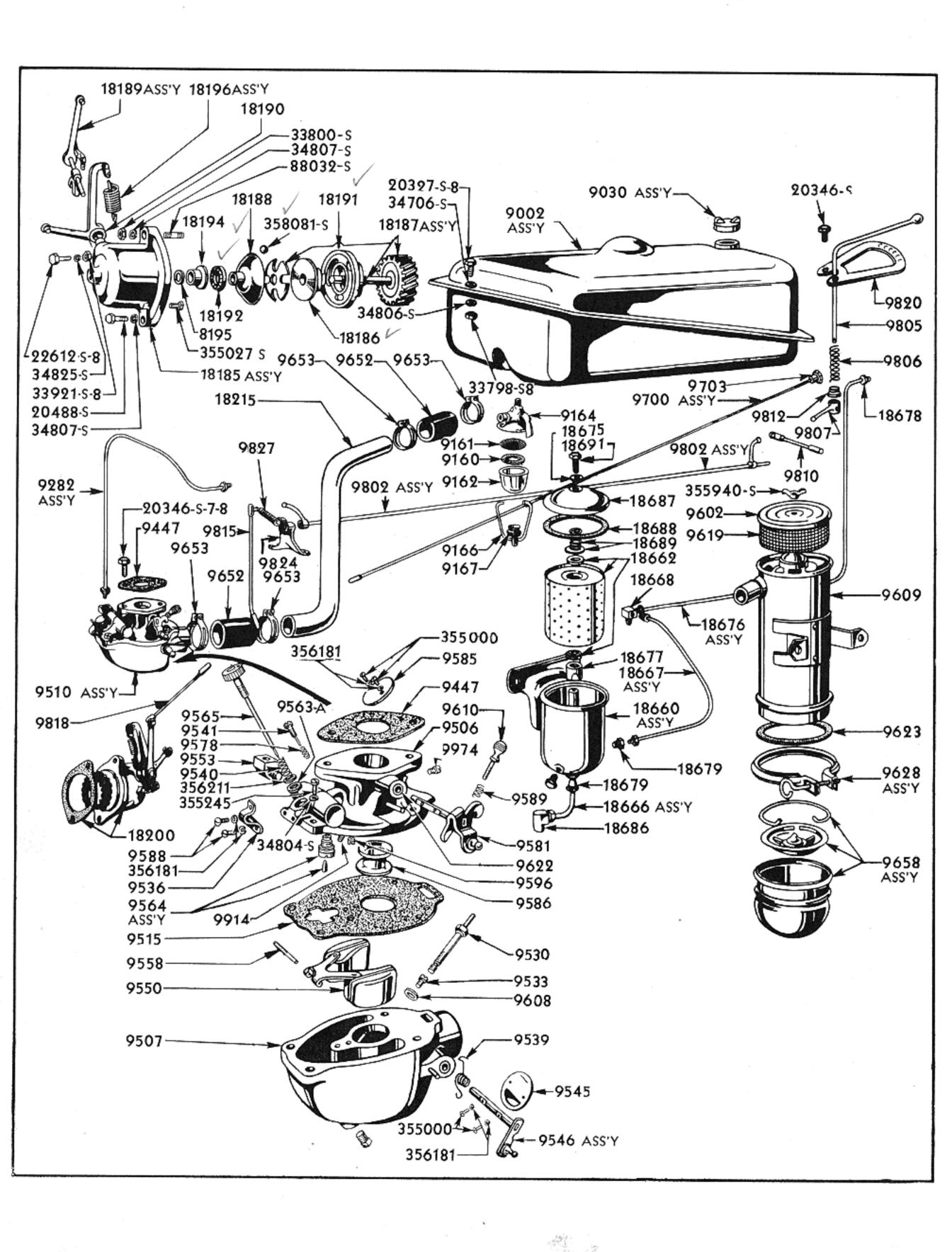
WATER PUMP

(See Illustration Above)

9N-8501 9N-8505		Water Pump Assy			
9N-0303	4.00	nousing - water rump	[211	39-40







www.ntractorclub.com

漩

13.00	1

Part No.	Price	Part Name	Unit	Remarks	Туре	Year
• .		WATER PUMP (CONT'D)				
20318-S7-8	\$.01	Bolt (Hex Head) Water Pump Housing to Cylinder Block 5/16-18 x 9/16	1		9N	39-40
88371-S	.03	Stud (Screw)-Water Pump Housing to			037	
		Cylinder Block 5/16	3			39-40
33798-S	.01	Nut (Hex)-Water Pump Stud 5/16-24	3		9N	39-40
34806-S	.10-C	Washer (Lock)-Water Pump Housing to				2
	.01	Cylinder Block 5/16				39-40
9N-8507	.03	Gasket - Water Pump			9N	39-40
9N-8508	.15	Cover - Water Pump	1	• • • • • • • • • • • • • • • • • • • •	9N	39-40
78-8512	.40	Impeller - Water Pump			9N	39-40
9N-8513	.02	Gasket (Rear)-Water Pump	1		9N	39-40
68-8524	.07	Seal - Water Pump	- 1		9N	39-40
79-8530	2.35	Bearing Assy Water Pump	1		9N	39-40
68-8557 - A	. 20	Washer - Water Pump	1		9N	39-40
68-8560	.03	Spring - Water Pump	1		9N	39-40
68-8572	.02	Ring (Clamp)-Water Pump	1		9N	39-40
68-8573	.04	Guide (Spring)-Water Pump	1		9N	39-40
68-8574	.01	Wire (Snap)	1		9N	39-40
9N-8575-A	1.10	Thermostat Assy	1		9N	39-40
9N-8576	.04	Ring (Snap)-Water Pump Housing	1		9N	39-40
9N-8600	1.25	Fan Assy	1		9N	39-40
20325-S	.01	Bolt (Hex Head)-Fan to Fan Pulley				
		1/4-28 x 5/8	4		9N	39-40
34805-S	.20-C	Washer (Lock)-Fan to Fan Pulley	4		9N	39–40
9N-8606	1.55	Pulley - Fan	1		9N	39-40
9N-8620	.90	Belt - Fan	1		9N	39-40

FUEL SYSTEM

9N-9002-A •	7.50	Fuel Tank Assy	1	 9N	39-40
20347-S8	.01	Bolt (Hex Head) - Fuel Tank to Fuel			
		Tank Support 5/16-18 x 3/4	4	 9N	39-40
34706-S8	.01	Washer (Flat)-Fuel Tank to Fuel Tank			
		Support 5/16	4	 9N	39-40
34806-S8	.25-C	Washer (Lock)-Fuel Tank to Fuel Tank			97
	.01	Support 5/16	4	 9N	39-40
33798-S8	.01	Nut (Hex)-Fuel Tank to Fuel Tank			
		Support Bolt 5/16-24	4	 9N	39-40
9N-9030	.20	Cap Assy Fuel Tank Filler	2	 9N	39-40
9N-9121	.10	Anti-Rattler - Fuel Line	1	 9N	39-40
9N-9155-A	1.55	Sediment Bulb Assy Radiator	1	 9N	39-40
9N-9160	.02	Gasket - Sediment Bulb	1	 9N	39-40
9N-9161	.08	Screen - Sediment Bulb	1	 9N	39-40
9N-9162	.10	Glass Bowl - Sediment Bulb	1	 9N	39-40
9N-9164-A	1.45	Valve Body Assy Sediment Bulb	1	 9N	39-40
9N 9166	.15	Hold Up Wire Assy Sediment Bulb .	-1	 9N	39-40
9N-9167	.10	Hold Up Nut - Sediment Bulb	1	 9N	39-40
9N-9273	1.25	Gauge Assy Oil Pressure	1	 9N	39-40
9N-9282-A	. 25	Fuel Line Assy	1	 9N	39-40
91A-2133	.03	Nut - Fuel Line Assy	2	 9N	39-40
	1				

MANIFOLD

(See Illustration on Page 22)

9N-9425 88403-S	ı	Manifold - Intake and Exhaust Stud (Screw)-Exhaust Manifold 7/16 .			39-40 39-40
33816-S	.03	Nut (Hex)-Exhaust Manifold Studs 7/16-20	4	 9N	39-40



Part No.	Price	Part Name	Unit	Remarks	Туре	Year
351436-S7-8 9N-9447 9N-9448	\$.01 .02 .05	MANIFOLD (CONT'D) Washer (Lock)-Manifold 7/16 Gasket - Carburetor to Manifold Gasket - Intake and Exhaust Manifold	1		9N	3940 3940 3940

CARBURETOR

		(See Illustration on Page 30)				
9N-9506 355245-S	3.50 .05	Throttle Body Assy Carburetor Screw - Bowl Cover to Body No. 12-24	1		9N	39~40
34804-S	.01	x 5/8	4		9N	39-40
		No. 12	4		9N	39-40
9N-9507	3.15	Carburetor Body and Plugs Assy	1		9N	39-40
9N-9510-A	7.65	Carburetor Assy	1		9N	39-40
20346-S7-8	.01	Bolt (Hex Head)-Manifold to Car- buretor 5/16-18 x 3/4	2		9N	39-40
34806-S-8	.25-C	Washer (Lock)-Manifold to Carburetor				
34000-3-0	.01	Bolt 5/16	2		9N	39-40
9N-9447	.02	Gasket - Carburetor to Manifold	1		9N	39-40
9N-9515	.05	Gasket - Between Upper and Lower Body	1		9N	39-40
9N-9530	. 35	Nozzle - Carburetor (Main)	1		9N	39-40
9N-9533	.15	Jet - Maximum Fuel Limiting	1		9N	39-40
9N-9536-A	.15	Ratchet Assy Main Adjustment			9N	39-40
356181 - S	.05	Washer (Lock)-Main Adjustment Ratchet Assy				39-40
9N-9539	.15	Spring (Choke Return)-Carburetor			9N	39-40
9N-9540-A	.10	Spring - Main Adjustment Needle	î		9N	39-40
9N-9541	.25	Needle - Idling Adjusting	î		9N	39-40
9N-9545-A	. 20	Plate - Main Air Choke	î		9N	39-40
356181-S	.05	Washer (Lock)-Main Air Choke Plate .	2		9N	39-40
355000-S	.05	Screw (Machine)-Main Air Choke Plate No. 4-36 x 1/4				
9N-9546-A	.45	Choke Lever and Shaft Assy	1	• • • • • • • • • • • • • • • • • • • •	9N	39-40
9N-9550-A	1.00	Float and Lever Assy			9N	39-40
9N-9553	.35	Strainer and Elbow Assy	1		9N	39-40
9N-9558-A	.05	Shaft - Carburetor Float Lever	1		9N 9N	39~40
9N-9563-A	.05	Gasket - Adjusting Needle Seat Plug.	1		9N	39-40 39-40
9N-9564	.95	Seat and Valve Assy Matched Float	1		9N	1
9N-9565-A	.35	Needle Assy Main Adjustment	1	• • • • • • • • • • • • • • • • • • • •		39-40
356211-S	.05	Washer (Flat)-Main Adjustment Needle No. 22-3/8	_		9N	39-40
9N-9578	.10	Spring - Idle Adjustment Needle		• • • • • • • • • • • • • • • •	9N 9N	39-40
9N-9581-A	.60	Throttle Shaft and Lever Assy		•••••		39-40
9N-9585-A	. 20	Carburetor	1		9N	39~40
356181-S	.05	Throttle Fly Carburetor Washer (Lock)-Carburetor Throttle	1	• • • • • • • • • • • • • • • • • • • •	9N	39-40
355000-S	.05	Screw (Machine)-Carburetor Throttle	2	• • • • • • • • • • • • • • • • • • • •		39-40
ON OFOE A	25	Fly No. 4-36 x 1/4	2	• • • • • • • • • • • • • • • • • • • •	9N	39-40
9N-9586-A	. 25	Venturi	1	•••••	9N	39-40
9N-9588 9N-9589	.05 .10	Screw - Carburetor Throttle Plate Spring - Throttle Lever Adjustment	2	• • • • • • • • • • • • • • • • • • • •	9N	39-40
		Screw	1		9N	39-40
9N-9596	.15	Jet - Idler	1		9N	39-40
9N-9608	05	Gasket - Pump Check Valve Screw	1		9N	39-40
9N-9610	.10	Screw - Carburetor Throttle Adjust-				
		ment	1		9N	39-40
9N9622-A	.05	Packing - Throttle Shaft	1		9N	39-40

^{*} Not subject to regular discount.

0.553	A

					_	8.30
Part No.	Price	Part Name	Unit	Remarks	Туре	Year
		CARBURETOR (CONT'D)				
9N-9819-A 9N-9914 9N-9974	\$.06 .15 .05	Rod Assy Governor to Carburetor . Jet - Econimizer Screw (Headless)-Idle Drilling Plug 1/4-20			9N	39-40 39-40 39-40
9N-18376	.20	Gasket Kit - Carburetor			9N	39-40

AIR CLEANER

(See Illustration on Page 30)

9N-9600-C1 *	6.40	Air Cleaner Assy. (Donaldson)	1	 9N	39-40
9N-9600-C2 *	6.40	Air Cleaner Assy. (U.S.)	1	 9N	39-40
9N-9602-C1	.60	Cover Assy Air Cleaner (Donaldson)	1	 9N	39-40
9N-9602-C2	.25	Cover Assy Air Cleaner (U.S.)	1	 9N	39-40
355940-S	.05	Nut (Special Wing)-Air Cleaner Cover			
		1/4-20	1	 9N	39-40
9N-9609-C1	4.60	Body Assy Air Cleaner (Donaldson)	1	 9N	39-40
9N-9609-C2	4.75	Body Assy Air Cleaner (U.S.)		 9N	39-40
9N~9619~C1	.20	Screen (Inner)-Air Cleaner			
		(Donaldson)	1	 9N	39-40
9N-9619-C2	.05	Screen (Inner)-Air Cleaner (U.S.)	1	 9N	39-40
9N-9623	.02	Gasket - Air Cleaner	1	 9N	39-40
9N-9628-C1	.60	Clamp Assy Air Cleaner (Donaldson)	1	 9N	39-40
9N-9628-C2	.25	Clamp Assy Air Cleaner (U.S.)	1	 9N	39-40
9N-9652-	.10	Hose - Air Cleaner to Carburetor	2	 9N	39-40
9N-9653	.04	Clamp - Air Cleaner to Carburetor			
		Hose	4	 9N	39-40
9N-9658-C1	1.35	Oil Cup AssyAir Cleaner (Donaldson)	1	 9N	39–40
9N-9658-C2	.85	Oil Cup AssyAir Cleaner (U.S.)	1	 9N	39-40
9N-18215-A	1.15	Pipe - Air Cleaner to Carburetor	1	 9N	39-40
9N-18215-C	1.15	Pipe - Air Cleaner to Carburetor		 9N	39–40

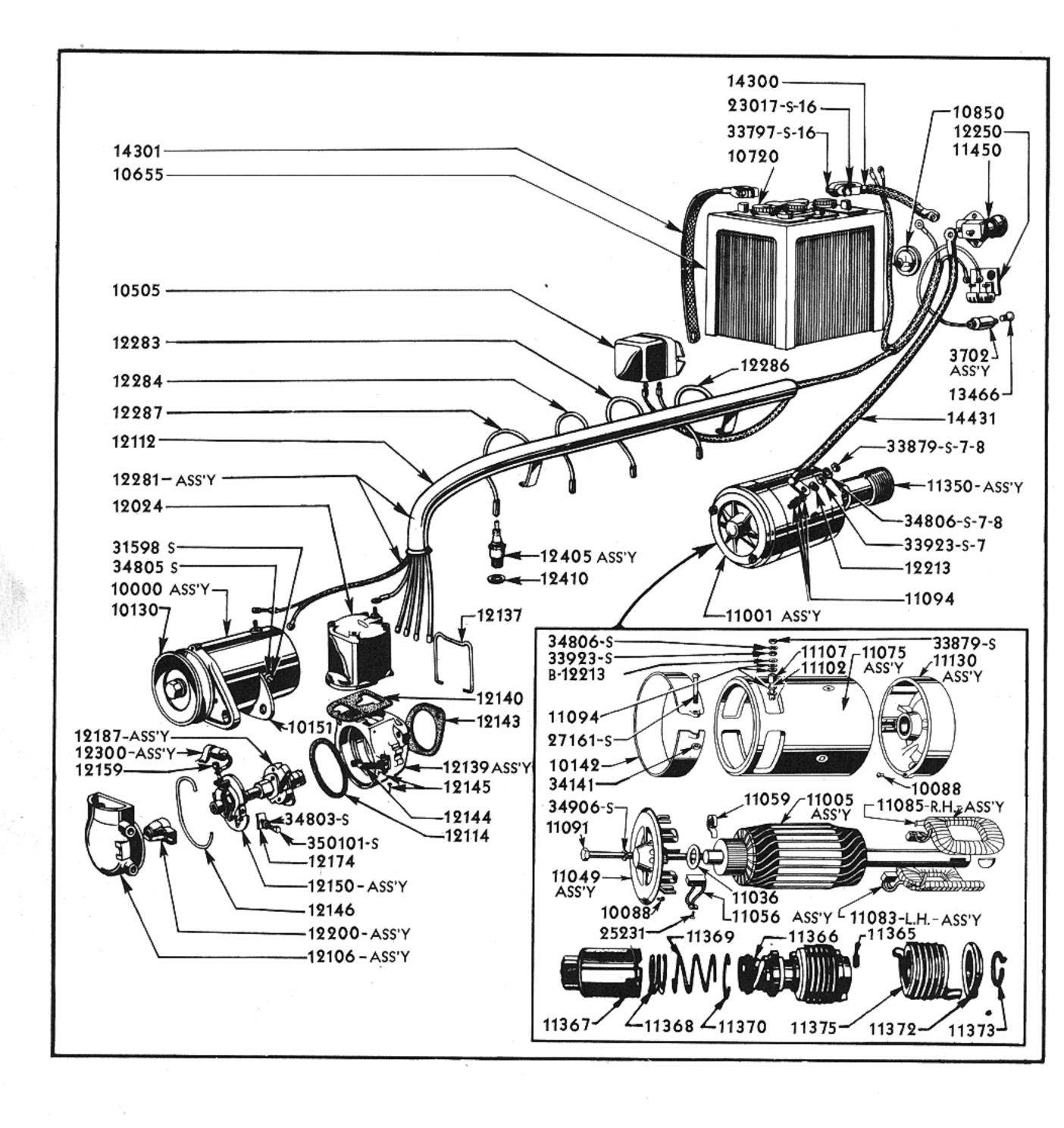
THROTTLE CONTROLS

(See Illustration on Page 30)

						1
9N-9700-A	1.90	Rod Assy Choke Control	1		9N	39-40
9N-9703	.18	Knob - Choke	_		9N	39-40
9N-9802	1.45	Shaft Assy Throttle Control	1		9N	39-40
9N-9805	.95	Rod - Throttle Control	1		9N	39-40
9N-9806	.02	Spring - Throttle Control Rod	1		9N	39-40
9N-9807	.35	Lever - Throttle Control (Short)	1		9N	39-40
9N-9810	.10	Socket Assy Throttle Control Rod.	1		9N	39-40
9N-9811	.06	Pin - Throttle Control Rod Ball				
		Socket	4		9N	39-40
9N-9812	.05	Retainer - Throttle Control Rod				1747
		Spring	1		9N	39-40
9N-9815-A	.10	Rod Assy Throttle Shaft to				
		Governor	1		9N	39-40
9N-9818A	.06	Rod - Governor to Carburetor	1		9N	39-40
9N-9820	.50	Quadrant - Throttle Control Rod			9N	39-40
20346-S7-8	.01	Bolt (Hex Head)-Throttle Control		,		
		Quadrant to Upper Steering Gear				
		Housing 5/16-18 x 3/4	2		9N	39-40
9N-9824	.05	Bracket - Throttle Control Shaft			9N	39-40
9N-9828	.04	Pin - Throttle Control Shaft Bracket	1		9N	39-40
	'					
				`		
				1		

^{*} Not subject to regular discount.





desire	4
	1
100	103111

	10.1	RD TRACTOR PARTS PRI	CE	прі		-
Part No.	Price	Part Name	Unit	Remarks	Туре	Year
		GENERATOR				
		(2.7	1	A11 39-40	177	
9N-10000-B	\$15.00	Generator Assy. (3 Brush Type)	1	tractors. When		
				necessary to re-		
				place 10000-A		
				(2 brush type)		
				use "B" in ac-		
				cordance with	ON	20 40
		. (m. m.) (m.) (m.)		bulletin	9N	39–40
20559-S	.05	Bolt (Hex Head) -Generator to Engine	1	A	9N	39-40
22245 5	00	1/2 - 20 x 3-1/4	^	A		, , ,
33846-S	.02	Bracket Bolt 1/2 - 20	1	A	9N	39-40
34809-S	.01	Washer (Lock)-Generator to Engine	_			1
34009-3	.01	Bracket Bolt 1/2"	1	A	9N	39-40
20887-S7-8	.05	Bolt (Hex Head)-Generator to Engine.	1	В	9N	39-40
33792-S	.02	Nut (Hex)-Generator to Engine				00.40
		Bracket Bolt 7/16 - 20	1	В	9N	39-40
34808-S	.45-C	Washer (Lock)-Generator to Engine	,	n n	9N	39-40
	.01	Bracket Bolt 7/16		В		39-40
9N-10005-A	4.80	Armature Assy Generator		A		39-40
9N-10005-B	4.80	Armature Assy Generator	_	A and B		39-40
9N-10044	.01	Screw - Pole Piece End Plate Assy Generator		A		39-40
9N-10050-A	1.45	End Plate Assy Generator	_	В		39-40
9N-10050-B 31588-S7-8	1.75	Screw (Fillister Head)-Generator				
31300-37-0	.01	Brush Terminal to End Plate				
1		No. 10 - 32 x 5/16	. 1	A	9N	39-40
34823-S2	.01	Washer (Lock)-Generator Brush				
0.040		Terminal to End Plate Screw		,	-	00 4
		No. 10\	. 1	A		39-40
9N-10057	.03	Spring - Generator Brush		A	1	39-40
			3	В	•	
9N-10069-A	.20	Fixed Brush and Terminal Wire Assy.	. 2	Α	9N	39-40
10060 B	00	- Generator	. "	A		
9N-10069-B	. 20	Generator	. 3	В	. 9N	39-40
355005 87 8	.01	Screw - Generator Brush Terminal		В	I	39-40
355025-S7-8 9N-10078-A	3.10	Frame Assy Generator		A		
9N-10078-B	3.25	Frame Assy Generator		В		39-40
18-10088	.01	Dowel - Generator and Starter Frame		A and B		39-40
9N-10120	.04	Bolt (Through)-Generator	- 2	A and B	. 9N	39-40
24002 C	.10-C			A and B	. 9N	39-4
34803-S	.01	and Frame Assy. No. 10		A and B		39-4
9N-10130-A	1.20	Pulley - Generator		В		39-4
9N-10130-B	1.30	Pulley - Generator		Special		
9N-10130-C	1.20	Fulley - deficiation	7	Equipment	. 9N	39-4
74142-S	.01	Key (Woodruff)-Generator Pulley to				
14144-5	.01	Shaft 1/2 x 1/8	. 1	A and B	. 9N	39-4
9N-10138-A	1.90	Plate Assy Generator Frond End .		Α		39-4
9N-10138-B	2.15	Plate Assy Generator Front End .		В		39-4
B-10141	.03	Cup - Generator Oil	\cdot 1	A and B		39-4
18-10146	.01	Retainer - Wick		A and B		39-4 39-4
9N-10147	.02	Wick - Generator Brush End Plate		A and B	1	39-4
9N-10151-A	.06	Support - Generator		A		39-4
9N-10151-B	.10	Support - Generator		B		39-4
31598-S	.01	Screw - Bracket to Generator Frame	' 2	A and B	' "	
34805-S	.20-C		. 2	A and B	. 9N	39-4
ON 10155 :	.01	Frame Screw No. 10		A	1	39-4
9N-10175-A	1.40	Field Coil Assy Generator		В	037	39-4
9N-10175-B	1.40			Pruch Type IIBI		

^{*} Not subject to regular discount.



Part No.	Price	Part Name	Unit	Remarks	Туре	Year
*	•	GENERATOR (CONT'D)				
81A-10211	\$.01	Screw - Generator Terminal No. 10-32	1	A	9N	39-40
34703-S7-8	.15-C .01	Washer (Flat)-Generator Terminal Screw No. 10	1	A	9N	39-40
34079-S7-8	.30-C	Nut (Hex)-Generator Terminal Screw .	2	A	9N	39–40
34803-S	.10-C .01	Washer (Lock)-Generator Terminal Screw No. 10	1	A	9N	39-40
9N-10211 351253-S7-8	.02	Screw - Generator Terminal Washer (Flat)-Generator Terminal	1	В	9N	39–40
		Screw No. 10	1	В	9N	39-40
34079-S7-8	.30-C .01	Nut (Hex)-Generator Terminal Screw .	2	В	9N	39-40
34803-S	.10-C .01	Washer (Lock)-Generator Terminal Screw No. 10	1	В	9N	39-40
9N-10505-A 9N-10505-B	4.15 1.10	Regulator-(Voltage) Generator Cut Out Assy Generator		A B	9N 9N	39-40 39-40
	1			I		I

BATTERY

(See Illustration on Page 34)

9N-10655-A	*8.75	Battery Assy 13 Plate	1	 9N	39-40
81A-10720	.10	Plug (Filler)-Battery	3	 9N	39-40
9N-10724	.70	Strap Assy. (Hold Down)-Battery	1	 9N	39-40
01A-10726	.05	Insulator - Battery Hold Down Strap.	1	 9N	39-40
9N-10728	.15	Side Piece - Battery Hold Down Strap	2	 9N	39-40
34171~S7-8	.04	Nut (Blind)-Battery Hold Down Strap			
		to Dash 5/16 - 24	2	 9N	39-40
	.20-C	Washer (Flat)-Battery Hold Down			
34746-S	.01	Strap to Dash 5/16	2	 9N	39-40
	1				ı

AMMETER

(See Illustration on Page 16)

9N-10850-A	1.10	Ammeter Assy	1	First 4000		
				tractors	9N	39-40
9N-10850-B	1.20	Ammeter Assy	1	After 4000		
				tractors	9N	39-40
350860-S	.02	Nut (Hex Brass)-Ammeter to Rear Bolt				
		No. 10-32	2		9N	39-40

STARTER AND DRIVE

(See Illustration on Page 34)

52-11001	14.25	Starter and Drive Assy	1		9N	39-40
52-11002	10.00	Starter Assy. (Only)	1		9N	39-40
18-10142	.04	Band - Starter Cover	1		9N	39-40
27161-S	.01	Screw (Round Head Machine)-Starter				
		Cover Band No. 10 - 32 x 1-1/4 .	1	<i></i>	9N	39-40
24141 0	.20-C	Nut (Square)-Starter Cover Band				
34141-S	.01	Screw No. 10-32	1		9N	39-40
52-11005	3.50	Armature Assy Starter	1		9N	39-40
18-11036	.05-DZ	Washer (Thrust)-Starter Armature	2		9N	39-40
18-11049	.60	End Plate Assy Starter Brush	1		9N	39-40
18-11056	.12	Brush Assy Starter (Grounded)	2		9N	39-40
25231-S7-8	.01	Screw (Fillister Head Machine)-				,
		Starter Brush Assy. to Frame				
		No. 10 - 32 x 1/2	2		9N	39-40
COMP 24 1 C 24 2		I		1		I

* Not subject to regular discount.

"A" 2 Brush Type - "B" 3 Brush Type



Part No.	Price	Part Name	Unit	Remarks	Туре	Year
		STARTER AND DRIVE (CON	ľ'D)			
D 11050	\$.03	Spring - Starter Brush	4			39-40
B-11059	2.80	Starter Frame Assy	1			39-40
18-11075	.65	Field Coil - Starter L.H	1			39-40
18-11083	.60	Field Coil - Starter R.H				39-40
18-11085	.04	Bolt (Through)-Starter			9N	39-40
18-11091	.25-C	Washer (Internal Tooth)-Starter		,		
34906-S	.01	Through Bolt 5/16	2		9N	39-40
		Washer - Starter Field Terminal			9N	39-40
18-11094	.01	Terminal - Starter Field	1		9N	39-40
18-11102	.05	Washer (Lock)-Starter Field Terminal				
34806-S7-8	.25-C	Post 5/16	1		9N	39-40
	.01	Nut (Hex)-Starter Field Terminal				
33923-S7	.01	Check Nut 5/16 - 24	1		9N	39-40
			1			
33879-S7	.01	Nut (Hex)-Starter Field Terminal	1		9N	39-40
		Post			037	39-40
18-11107	.02	Bushing - Starter Terminal	1			39-40
52-11130	1.00	Plate Assy Starter (Rear End)	1			39-40
32A-11140 <i>-</i> B	.02	Bracket - Starter to Oil Pan				39-40
52-11350-C	3.50	Drive Assy Starter				39-40
52-11365 <i>-</i> B	.02	Pin - Pinion				39-40
52-11366-B	2.30	Shaft - Drive Screw			1	39-40
52-11367	1.70	Pinion and Barrel Drive				39-40
52-11368	.18	Spring - Meshing				39-40
52-11369	.10	Spring - Anti-Drift			037	39-40
52-11370	.03	Ring - Pinion and Barrel Retainer			037	39-40
52-11372	. 22	Plate - Spring Anchor	1			39-40
52-11373	.05	Ring (Lock)-Spring				39-4
52-11375	.55	Spring - Starter Drive	1			1
9N-11450-A ■	.60	Switch - Starter Assy. (In Dash)	$\cdot \mid 1$	DetailsPage 16		39-40
9N-11450-B ▲	1.10	Switch - Starter Assy. (Foot Control)		DetailsPage 16		39-40
9N-11467	.02	Gasket - Starting Switch	. 1		. 9N	39-4
20310-S7-8	.01	Bolt (Hex Head)-Starter Button				20 4
40020		5/16 - 18 x 1/2	. 2	DetailsPage 16	5 9N	39-4
33798-S2	.01	Nut (Hex)-Starter Switch Assy.				00.4
00.50 5-		5/16 - 24	. 2	DetailsPage 16	5 9N	39-4
	.10-C	1			_	
34806-S	.01	Steering Gear Housing 5/16	. 2	DetailsPage 1		760665
9N-11500	.15	Knob - Starter Switch (Rubber)		DetailsPage 1	6 9N	
9N-11506	.60	Starter Button Assy		DetailsPage 1	6 9N	39-4
	.05	Rod - Starter Push Lever		DetailsPage 1	6 9N	39-4
9N-11511	.20	Rod - Starter Push		DetailsPage 1	6 9N	39-4
9N-11512	(.50-M				.	-
70000 5	10-0	1 2 2 2 2 2 2 2 2 2 2 2 2 2 2 2 2 2 2 2			-	
72009-S	.10-C	1	. 1	DetailsPage 1	6 9N	39-4
ON 11515	,	Lever - Starter Push	. 1	DetailsPage 1		39-4
9N-11515	1.15	Switch-(Light)		DetailsPage 1	- 1	39-4
9N-11653	3.10	Plug (Rubber)-Dash	-	DetailsPage 1	1	39-4
9N-11664	.05	Link (Vanner) - Dagit				

DISTRIBUTOR AND COIL

(See Illustration on Page 34)

						1
9N-12000	14.75	Distributor and Coil Assy	1			39-40
	3.50	Ignition Coil Assy	1		9N	39-40
9N-12024		Distributor Assy. Less Coil			9N	39-40
9N-12100	11.50	Housing Assy Distributor Terminal				39-40
9N-12106	2.25	Conduit - Spark Plug Wires	1		9N	39-40
9N-12112	1.25				. 21	,,,
91A-12114	.03	Gasket - Distributor Terminal	1		9N	39-40
	. :	Housing	1		ONT	
9N-12137	.03	Bail - Distributor Coil	1		241	
9N-12139	2.10	Distributor Base and Clamp Assy	1		9N	39-40
						40

^{*} Not subject to regular discount.

■ A See remarks on page 48



Part No.	Price	Part Name	Unit	Remarks	Type	Year
		DISTRIBUTOR AND COIL (CO	NT'D))		
91A-12140	\$.08	Gasket - Distributor Coil	1		9N	39-40
9N-12143	.02	Gasket - Distributor Base	1		9N	39-40
9N-12144	.02	Clamp - Distributor Terminal Housing	2		9N	39-40
9N-12145	.02	Rivet - Distributor Cap Clamp	2		9N	39-40
91A-12146	.03	Spring - Distributor Base	. 1		9N	39-40
48-12148	.02	Screw - Distributor to Front Cover .	2		9N	39-40
9N-12150	3.00	Breaker Assy Distributor			9N	39-40
91 A -12159	.02	Screw (Primary)Contact)-Distributor.	1 .			39-40
91A-12174	.02	Washer - Distributor Breaker Plate	•		311	39-40
34803-S	.10-C	Screw	1		9N	39-40
	.01	Plate Bolt		,		
350101-S7-8	.02	Bolt - Distributor Breaker Plate	1	• • • • • • • • • • • • • • • • • • • •	9N	39-40
9N-12187	3.50	Shaft Cam and Weights Assy.	1	••••••	9N	39–40
J. 1410,	0.50		.			
91A-12200	.25	Distributor	1	•••••		39-40
B-12213	.01	Rotor Assy Distributor	1	• • • • • • • • • • • • • • • • • •		39–40
9N-12281-A ⊟	3.40	Washer - Distributor Cam Screw	1	• • • • • • • • • • • • • • • • • • • •		39-40
9N-12281-B Ø	3.40	Conduit and Wiring Assy	1	• • • • • • • • • • • • • • • • • • • •	9N	39-40
9N-12281-C #		Conduit and Wiring Assy	1	• • • • • • • • • • • • • • • •	9N	39-40
	3.90	Conduit and Wiring Assy	1	• • • • • • • • • • • • • • • • •	9N	39-40
9N-12281-D ⊗	3.90	Conduit and Wiring Assy. (Use				
ON 10002		9N-13603 Wire to Indicator Lamp)	1		9N	39-40
9N-12283	.20	Wire (Cylinder No. 3)-Distributor	i			
OV. 10004		to Spark Plug	1		9N	39-40
9N-12284	.20	Wire (Cylinder No. 2)-Distributor				
		to Spark Plug	1		9N	39-40
9N-12286	.25	Wire (Cylinder No. 4)-Distributor				
		to Spark Plug	1		9N	39-40
9N-12287	.20	Wire (Cylinder No. 1)-Distributor			1	
		to Spark Plug	1		9N	39-40
1A-12300	.35	Condenser Assy	1			39-40
31032-S7	.01	Screw - Condenser to Distributor				
		Body	1		9N	39–40
34802-S7	.01	Washer (Lock)-Condenser to Distrib-	_		711	05-40
		utor Body Screw	1		9N	39-40
52-12405	.65	Spark Plug Assy				39-40
52-12410	.01	Gasket - Spark Plug	.			39-40

WIRING

(See Illustration on Page 34)

9N-13603 ⊗		Wire - Conduit to Indicator Lamp				
		(Use With 9N-12281-D)	1		9N	39-40
9N-14300-A ■	.40	Cable Assy Battery to Switch	1		9N	39-40
9N-14300-B ▲	.90	Cable Assy Battery to Switch	1		9N	39-40
9N-14301-	.50	Connector Assy Battery to Ground.	1		9N	39-40
23017-S16	.02	Bolt (Hex Head)-Battery Connection			511	39-40
22707 016		5/16-18 x 1-1/4	2		9N	39-40
33797-S16	.01	Nut (Hex)-Battery Connection 5/16-	2		9N	39-40
9N-14431-A ■	.80	Cable Assy Starter Switch to Starter				
9N-14431-B ▲	.50	Cable Assy Starter Switch to	1		9N	39–40
- 4		Starter	1		9N	39-40
9N-14564	.06	Bracket - Spark Plug Wire	1		9N	39-40
•						_
				1		

^{*} Not subject to regular discount.

13.7	-	4
SOAN A	2000	
400		
		-

Part No.	Price	Part Name	Unit	Remarks	Type	Year
		FENDER				
9N-16312	\$ 7.25	Fender Assy	2		9N	39–40
21191-57-8	.20	Bolt (Hex Head)-Fender Bracket to Rear Axle Housing 5/8 - 18 x 5.312	4		9N	39–40
33806-S7-8	.05	Nut (Hex)-Rear Fender Bracket to Rear Ax1e 5/8	4		9N	39-40
351505-S7-	.01	Washer (Flat) Fender to Pear Avie				
8-18	.01	Washer (Flat)-Fender to Rear Axle Housing 5/8	4		9N	39–40

HOOD ASSEMBLY

(See Illustration on Page 29)

9N-16600	.30	Ornament - Hood	1		9N	39-40
33795~S8	.01	Nut (Hex)-Name Plate to Hood Top				
		1/4-20	1		9N	39-40
350835-S8	.01	Nut (Speed)-Name Plate to Hood Top .	1		9N	39-40
9N-16612-B ‡	28.25	Top Assy Hood (Painted)	1		9N	39-40
9N-16612-C @	26.50	Top Assy Hood (Painted)	1		9N	39-40
350472-S8	.01	Bolt (Special Carriage)-Instrument				1
		Panel to Hood Top 5/16-24 x 5/8.	4		9N	39-40
9N-16618	1.30	Panel Assy. (Side)-Hood R.H	1		9N	39-40
9N-16619	1.30	Panel Assy. (Side)-Hood L.H	1		9N	39-40
20318-S8	.01	Bolt (Hex Head)-Hood Side to Support		,		
		5/16-18 x 9/16	4		9N	39-40
	.25-C	Washer (Lock)-Hood Side to Support				
34806-S8	.01	Bolt 5/16	4		9N	39-40
20327-S8	.01	Bolt (Hex Head)-Hood Top to Hood				
		Side 5/16-24 x 5/8	4		9N	39-40
33798-S8	.01	Nut (Hex)-Hood Top to Hood Side Bolt		• ,		
		5/16-24	4	[9N	39-40
	.25-C	Washer (Lock)-Hood Top to Hood Side		· · ·		
34806-S8	.01	Bolt 5/16	4		9N	39-40
20310-S8	.01	Bolt (Hex Head)-Hood Side to Support		,		
		Lower Bracket 5/16-18 x 1/2		. <i>.</i>	9N	39-40
	.25-C	Washer (Lock)-Hood Side to Support		,		1 1
34806-S8	.01	Lower Bracket Bolt 5/16	2		9N	39-40
33797-S8	.01	Nut (Hex)-Hood Side to Support Lower				
	,	Bracket Bolt 5/16-18			9N	39-40
9N-16625 @	.50	Stud and Handle - Hood Top Battery .			9N	39-40
33795-S8 @	.01	Nut (Hex)-Hood Top Battery Cover				
		Handle Stud 1/4-20	1		9N	39-40
	.50-C	Washer (Lock)-Hood Top Battery Cover				
34805-S8 @	.01	Handle Stud 1/4			9N	39-40
9N-16651 @	.10	Retainer - Hood Top Battery Cover				7.
J. 10001		Hinge	1		9N	39-40
63333-S @	.01	Rivet (Oval Head)-Hood Top Battery				
		Cover Hinge Retainer to Hinge				
		1/8 x 13/32	2		9N	39-40
9N-16656 @	.45	Tongue - Hood Top Battery Cover			9N	39-40
9N-16689 @	. 25	Hinge - Hood Top Battery Cover			9N	39-40
60894-S8 @	.01	Rivet (Oval Head)-Hood Top Battery				
		Cover to Hinge 3/16 x 5/16	4		9N	39-40
9N-16938-B \$	1.20	Cover Assy Hood Top Battery			9N	39-40
9N-16938-C @	.50	Cover Assy Hood Top Battery	_		9N	39-40
9N-16942-C @	.35	Cover - Hood Top Battery	_			39-40
9N-16948-B \$.02	Spring - Battery Opening Cover			9N	39-40
60882-S ‡	.01	Rivet - Battery Cover Spring 3/16 x			*	
		3/16	8		9N	39-40
						6

^{*} Not subject to regular discount.



The second second						
Part No.	Price	Part Name	Unit	Remarks	Type	Year
		TOOL BOX AND TOOLS				
9N-17005	\$ 1.85	Tool Box Assy	1		9N	39-40
21440-S7-8	.02	Bolt (Hex Head)-Tool Box to Upper	_			03-40
		Housing $7/16 - 14 \times .75 \dots$	2		9N	39-40
351436-S7-8	.01	Washer (Lock)~Tool Box 7/16	2			39-40
9N-17014	.65	Wrench (Open End-Hex)-11/16 x 1-1/16				
		Opening	1		9N	39-40
B-17015	.15	Wrench (Open End-Hex)- $7/16 \times 1/2 \dots$	1		9N	39-40
B-17016	.20	Wrench (Open End-Hex)- $9/16 \times 5/8 \dots$	1	• • • • • • • • • • • • • • • • • • • •	9N	39-40
1A-17017	.45	Wrench - Spark Plug and Cylinder	,			
		Head Nut	1	• • • • • • • • • • • • • • • • • • • •	9N	39-40
B-17020	.20	Screw Driver	1	• • • • • • • • • • • • • • • • • • • •	9N	39-40
B-17021	.55	Wrench - Monkey			9N	39-40
B-17025-A	.30	Pliers Assy			9N	39-40
9N-17040	.50	Crank - Starting				39-40
9N-17049	7.75	Cover - Tractor	1			39-40
9N-17052	4.25	Tire Pump	1			39-40
9N-17078	3.25	Jack and Handle Assy	1			39-40
9N-17080	2.95	Jack		• • • • • • • • • • • • • • • • • • • •		39-40
9N-17081	.30	Handle - Jack				39-40
9N-17125-A	1.00	Grease Gun	1			39-40

GOVERNOR

(See Illustration on Page 30)

	1.	(See Illustration on Page 30)	·			
9N-18200-B	16.25	Governor Assy	1		9N	39-40
20488-S	.02	Bolt (Hex Head)-Governor to Side)	100
		Cover 3/8-16 x 1-5/8	1		9N	39-40
88032-S	.03	Stud (Screw)-Governor to Side Cover				
4		3/8	1		9N	39-40
33800-S	.01	Nut (Hex)-Governor to Side Cover				,
		3/8-24			9N	39-40
34807-S	.20-C	Washer (Lock)-Governor to Side Cover				
	.01	3/8	2		9N	39-40
9N-18185	/3.70	Body Assy Governor	1		9N	39-40
9N-18186	V. 2.00	Lower Race Assy Governor			9N	39-40
9N-18187	2.25	Drive Shaft Assy Governor	1		9N	39-40
9N-18188	V .45	Upper Race Assy Governor	1		9N	39-40
9N-18189	1.35	Lever Assy Governor	1 .		9N	39-40
9N-18190	.90	Manuel Lever Assy Governor	1		9N	39-40
22612-S8	.05	Screw - Adjusting	1		9N	39-40
33921-S8	.01	Nut - Adjusting Screw 1/4-28	1		9N	39-40
34825-S8	/.01	Washer (Lock)-Adjusting Screw	1		9N	39-40
9N-18191	√ .80	Base - Governor			9N	39-40
9N-18192 V	.25	Bearing (Thrust)-Governor Base	1		9N	39-40
9N-18194 √	.25	Base (Fork)-Governor	1		9N	39-40
9N-18195	.02	Clip - Governor Shaft	1		9N	39-40
9N-18196	.25	Spring - Governor Base	1		9N	39-40
9N-18241	.01	Shim - Ball Stop	As			
			Req.		9N	39-40
355027-S	.01	Screw - Governor Body No. 6-32	2	• • • • • • • • • • • • • • • •	9N	39-40
356430-S	.02	Washer - Ball Stop	1		9N	39-40
358081-S √	.20	Ball - Governor Base 5/8"	4		9N (39-40

OIL FILTER

(See Illustration on Page 30)

9N-18658 21440-S7-8	2.10	Oil Filter Assy	1	• • • • • • • • • • • • • • • • • • • •	9N	39–40
		Housing 7/16 - 14 x .75	. 2	• • • • • • • • • • • • • • • • • • • •	9N	39-40

dem		4
	-	_

Part No.	Price	Part Name	Unit	Remarks	Туре	Year
		OIL FILTER (CONT'D)				
351436-S7-8	\$.01	Washer (Lock)-Oil Filter 7/16	2		9N	39-40
9N-18662	1.00	Element - Oil Filter	1		9N	39-40
9N-18666	.25	Tube - Oil Filter Outlet	1		9N	39-40
9N-18667	.20	Tube - Oil Filter Inlet	1		9N	39-40
91A-2133	.03	Nut - Oil Filter Inlet Tube	2		9N	39-40
9N-18668	.15	Elbow - Oil Filter and Gauge to				
		Block	1		9N	39-40
01A18675	.12	Washer - Cover Hold Down Bolt	1		9N	39-40
9N-18676	.25	Tube - Oil Pressure Gauge	1		9N	39-40
9N-18679	.05	Adapter - Oil Filter Tube	3		9N	39-40
9N-18685	.05	Adapter - Oil Gauge Tube	1		9N	39-40
9N-18686	.08	Elbow - Oil Filter	1		9N	39-40
9N-18687	1.55	Cover - Oil Filter	1		9N	39-40
9N-18688	.15	Gasket - Oil Filter Cover	1		9N	39-40
01A-18689		Spring and Washer (Hold Down)-				
		Element	1		9N	39-40
01A-18691-A	.30	Bolt - Oil Filter Cover	1		9N	39-40

HEAD LAMP

9N-11653	3.10	Switch (Light)	1		9N	39-40
9N-13002	3.95	Head Lamp Assy. R.H	1		9N	39-40
9N-13003	3.95	Head Lamp Assy. L.H	1		9N	39-40
356803-S7-8		Nut (Hex)-Head Lamp Assy. 1/2-20	2		9N	39-40
34809-S7-8	.60-C	Washer (Lock)-Head Lamp Assy. 1/2	2	• • • • • • • • • • • • • • • • • • • •	9N	39-40
9N-13007	.27	Bulb (32 C.P. 6-8 Volt)-Head Lamp	2		9N	39-40
9N-13045	.75	Door - Head Lamp Assy	2		9N	39-40
9N-13060	.65	Lens - Head Lamp	2		9N	39-40
9N-13102	.25	Reinforcement - Medallion	2		9N	39-40
9N-13404	.50	Lamp and Bracket Assy Rear	1		9N	39-40
33792-S4	.02	Nut (Hex)-Tail Lamp Bracket 7/16-20.	1		9N	39-40
34808-S4	.45-C	Washer (Lock)-Tail Lamp Bracket 7/16	1		9 N	39-40
9N-13448	.35	Door - Rear Lamp	1		9N	39-40
9N-13450	.30	Red Lens - Rear Lamp	1		9N	39-40
B-13466	**.07	Bulb (6 Volt 3 C.P.)-Indicator Lamp.	1		9N	39-40
9N-13468	.55	Bracket - Tail Lamp Support	1		9N	39-40
9N-13470	.30	Bracket - Fender Lamp R.H	1		9N	39-40
9N-13471	.30	Bracket - Fender Lamp L.H	1		9N	39-40
9N-13472	.55	Bracket - Lamp Mounting R.H	1		9N	39-40
9N-13473	.55	Bracket - Lamp Mounting L.H	1		9N	39-40
		. '				

ACCESSORIES

	1			i i		
9N-1170-A	*97.50	Extra Rear Wheel and Tire (Set) 8 x 32	1		9N	39-40
9N-1170-B	*145.00	Extra Rear Wheel and Tire (Set)				
		10 x 28	1		9N	39-40
	2.25	Paint - Tractor Gray (1/2 Gal.)			9N	39-40
M-2888	3.65	Paint - Tractor Gray (1 Gal.)			9N	39-40
	17.50	Paint - Tractor Gray (5 Gal.)			9N	39-40
9N-17049	7.75	Cover - Tractor	1		9N	39-40
9N-18438	14.50	Kit - Lighting	1		9N	39-40
		·	1			

^{*} Not subject to regular discount.



STANDARD PARTS

	•	STANDAR	DPARIS		
Part No.	List Net	Part Name	Part No.	List Net	Part Name
20309-S	\$.01	1/4-28 x 1/2 Hex Head Bolt	20886-S	\$.03	7/16-20 x 3.32 Hex Head Bolt
20310-S2	.01	5/16-18 x 1/2 Hex Head Bolt	20887-S-7-8	.05	7/16-20 x 3.00 Hex
20311-S8	.80-C	5/16-24 x 1/2 Hex	20888-S	.06	Head Bolt 7/16-20 x 4.50 Hex
20318-S7	.01	Head Bolt 5/16-18 x 9/16 Hex	20889-S	.05	Head Bolt 7/16-20 x 5.00 Hex
20325-S7	.01	Head Bolt 1/4-28 x 5/8 Hex	21175-S7-8	.18	Head Bolt 5/8-18 x 2 N.F. Hex
20327-S8	.01	Head Bolt 5/16-24 x 5/8 Hex	21178-S-7-8	.10	Bolt 5/8-18 x 2.06 Hex
20346-S2	∫ .85-C	Head Bolt 5/16-18 x 3/4 Hex	21182-S-7-8	.20	Head Bolt 5/8-18 x 2.875 Hex
	01	Head Bolt			Head Bolt
20346-S7-8	.01	5/16-18 x 3/4 Hex Head Bolt	21191-S-7-8	.20	5/8-18 x 5.312 Hex Head Bolt
20347-S8	.01	5/16-24 x 3/4 Hex Head Bolt	21440-S-7-8	.02	7/16-14 x .75 Hex Head Bolt
20348-S	.02	3/8 x 3/4 Hex Head Bolt	21441-S78	.02	7/16-14 x 1.128 Hex Head Bolt
20366-S	.01	5/16-18 x 7/8 Hex Head Bolt	21442-S-7-8	.03	7/16-14 x 1.375 Hex Head Bolt
20386-S2	.01	5/16-18 x 1 Hex Head Bolt	21443_S-7-8	.02	7/16-14 x .94 Hex
20388-S	.02	3/8-16 x 1 Hex Head	21444-S-7-8	.03	Head Bolt 7/16-14 x 1.38 Hex
20388-S2	.02	Bolt 3/8-16 x 1 Hex Head	21445-S-7-8	.03	Head Bolt 7/16-14 x 1.62 Hex
20396-S	.01	Bolt 5/16-18 x 1-1/16	21446-S-7-8	.03	Head Bolt 7/16-14 x 2.5 Hex
20408-S	.02	Hex Head Bolt 3/8-16 x 1-1/8 Hex	21447-S-7-8	.03	Head Bolt 7/16-14 x 1.5 Hex
20426-S7-8	.01	Head Bolt 5/16-18 x 1-1/4 Hex	21449-S	.03	Head Bolt 7/16-14 x 3.625 Hex
20428-S	.02	Head Bolt 3/8-16 x 1-1/4 Hex	21477-S	.03	Head Bolt 5/16-18 x 1-5/8 Hex
20488-S	.02	Head Bolt 3/8-16 x 1-5/8 Hex	22228-S	.04	Head Bolt 5/16-24 x 1-1/8 Hex
20550 5		Head Bolt			Head Bolt - End
20559-S	.05	1/2-20 x 3-1/4 Hex	00067 C		Drilled
20672-S	.04	Head Bolt 9/16-12 x 1-1/4 Hex	22267-S	.04	7/16-20 x 1-3/4 Hex Head Bolt - End
20873-S-7-8	.08	Head Bolt ,7/16-20 x 1.06 Hex	22503-S	.07	Drilled 1/4-20 x 5/8 Hex
20874-S-7-8	.03	Head Bolt 7/16-20 x .68 Hex		-	Head Bolts - Drilled
		Head Bolt	22612-S8	.05	1/4-28 x 3/4 Hex
20875-S	.02	7/16-20 x 1.00 Hex Head Bolt			Head Bolt - End Drilled
20878-S-7-8	.03	7/16-20 x 1.25 Hex Head Bolt	23017-S16	.02	5/16-18 x 1-1/4 Hex Head Bolt
20880-S-7-8	.05	7/16-20 x 1.375 Hex	24327-S-7-8	.01	5/16-24 x 5/8 Hex
20881-S	.03	Head Bolt 7/16-20 x 1.56 Hex	25231-S-7-8	.01	Head Bolt No. 10-32 x 1/2
20882-S-7-8	.04	Head Bolt 7/16-20 x 2/25 Hex	74.7 		Flat Head Machine Screw
		Head Bolt	25881-S	.01	No. 8-32 x 5/8 Flat Head Screw
1500					IICAG DOICW

42 www.ntractorclub.com

STANDARD PARTS

CONT	
9	

Part No.			ll .	1	
	List Net	Part Name	Part No.	List Net	Part Name
06456 67 9	(\$.01	6-32 x 1/4 Rnd. Hd.	33816-S	\$.03	7/16-20 Hex Nut
26456-S7-8	.40-C	Screw	33817S	.02	7/16-20 Slotted Nut
07170 0	.50-C	No. 10-32 x 1-1/8	33820-S7-8	.03	7/16-20 Hex Nut -
27153-S	.01	Rnd. Hd. Screw			Thin Castle
27161-S	.01	No. $10-32 \times 1-1/4$	33825→S	.02	5/16-18 Hex Nut
		R.H. Machine	33846-S	.02	1/2-20 Hex Nut
		Screw	33859-S	.06	5/8-18 Thin Castle
27711-S	.01	$5/16-18 \times 7/16$ Rnd.			Nut
		Hd. Bolt Type "S"	33860-S	.05	5/8-18 Castle Nut
		Brass	33879-S7-8	.01	5/16-24 Hex Nut
31032-S7	.01	No. $8-32 \times 1/4$	33895-S	.02	1/4 Wing Nut
	• • •	Screw	33921-S8	.01	1/4-28 Check Nut
31036-S7-8	.01	No. $6-32 \times 6/16$	33923-S7	.01	5/16-24 Check Nut
		Fill Head Machine	1 202 40 27		Hex
		Screw	34029-S	.02	5/16-24 Hex Slotted
31077-S7-8	.01	8-32 x 5/8 N.C 2	01025-5	.02	Nut
51011-51-6	•01	Fill Head Screw		(.01	No. 8-32 Hex Nut
31583-S78	.01	10-32 x 1/4 Fill	34052-S7	1 .25-C	No. 5-32 Hex Nut
3136343746		Head Screw		.30-C	No. 10-32 Hex Nut
21 500 57 0	0.1		34079-S7-8	14	No. 10-32 Hex Nut
31588-S7 - 8	.01	No. 10-32 x 5/16 Fill Head Screw		.01	N- 10 20 Same
21.506.6	0.1		34141-S	.20-C	No. 10-32 Square
31596-S	.01	No. 10-32 x 3/8	0.11 #1 ## 0	.01	Nut
27.500.5	0.1	Fill Head Screw	34171-S7-8	.04	5/16-24 Blind Nut
31598-S	.01	1/4-28 x 3/8	34703-S7-8	.01	No. 10 Flat
		Fillster Head		.15-C	Washer
		Screw	34706-S8	.01	5/16 Flat Washer
33785S	.01	3/8 x 16 Hex Nut -	34745S	.20C	1/4 Flat Washer
	0.0	Regular		.01	
33790-S7-8	.02	7/16-20 Hex Head Nut	34746-S	.01	5/16" Flat Washer
33791-S-18	.02	7/16-20 Regular Nut	, , , , , , , , , , , , , , , , , , , ,	.20-C	
33792-S-7-8	.02	7/16-20 Hex Nut	34802-S7	.01	No. 8 Lock Washer
33792-S7-8-18	.02	7/16-20 Hex Nut	34803-S	.01	No. 10 Lock Washer
		No. 2 Fit		10-C	
33794-S7-8-18	.02	7/16-20 Hex Nut	34804-S	.01	No. 12 Washer
		Class 2 Medium Fit			(Lock)
33795-S2	.01	1/4-20 Hex Head Nut	34805-S	.20-C	1/4 Lock Washer
33795-S7-8	.01	1/4-20 Hex Nut		.01	
33796-S7	.01	1/4-28 Hex Nut	34805-S7-8	.01	1/4 Lock Washer
33797-S2	.01	5/16-18 Hex Nut		.50-C	
33797-S7	.01	5/16-18 Hex Nut -	34806-S	.01	5/16 Lock Washer
		Regular Steel		.10-C	,
33797-S16	.01	5/16-18 Hex Nut	34806-S7-8	[.01	5/16 Lock Washer
				.25-C	
33798-S	.01	5/16-24 Hex Nut	34807-S	.01	3/8 Lock Washer
33798-S2	.01	5/16-24 Hex Nut		.20-C	0,0 20011
33798-S7-8	.01	5/16-24 Hex Nut	34808-S	.01	7/16 Lock Washer
33799 - S	.01	3/8-16 Hex Nut -		.45-C	,, 20 2001 ,,,,,,,,,,,,,,,,,,,,,,,,,,,,,
2222		Regular	34809-S	.01	1/2 Lock Washer
33800-S	.01	3/8~24 Hex Nut	34810-S	.01	9/16 Lock Washer -
33800-S7-8	.01	3/8-24 Hex Nut			Std.
33803-S	.04	Hex Nut - Check	34811-S	.01	Washer
		5/8 N.F. 3	34822-S7	.01	No. 8 Lock Washer
33805-S7-8	.05	5/8-18 Nut - Regular	34823-S2	.01	No. 10 Lock Washer
33806-S7-8-18	.05	5/8 Hex Nut -	34825-S	.01	1/4 Lock Washer
	_	Regular	34842-S7	.01	No. 8 Lock Washer
33807-S7-8	.01	3/8 Lockwasher		.15C	*
33807-S	.01	3/8 Lock Washer	34842-S7-8	.01	No. 8 Lock Washer
33808S78	.05	5/8-18 Hex Nut -	34843-S2	.01	No. 10 Lock Washer
		Thick			- Heavy

465

STANDARD PARTS

-		STANDARL			
Part No.	List Net	Part Name	Part No.	List Net	Part Name
34906-S	\$.25-C .01	5/16 Internal Tooth Washer - Str. to Lockwasher	72008-S	.02-X	1/16 x 5/8 Cotter Pin
34938-S7-8		No. 8 External Tooth Washer 5/32 x 3/16 Flat	72009-S	.50-M .10-C .02-X	$3/32 \times 5/8$ Cotter Pin
60006-S	10-C .01	Head Rivet 5/16 x 3/8 Solid	72010-S	.75→M .10-C	1/8 x 5/8 Cotter Pin
60030-S	1 .01	Rivet - Flat Head 3/16 5/16 R.H.		.03-X	
60319S	10-C	Solid Rivet 1/4 x 5/8 R.H.	72017-S	.03-X .10-C	1/8 x 3/4 Cotter Pin
60386-S	.01	Solid Rivet 1/4 x 3/4 Round	72026-S	.75-M .10-C	1/8 x 7/8 Cotter Pin
60414S	.25-C	Head Rivet 3/16 x 13/16 Solid	70025 5	.03-X .03-X .10-C	1/8 x 1 Cotter Pin
60426-S	.35-C	Rivet - Round Head	72035-S	.75-M	1/8 x 1 cotter 1 in
60442-S	િ .01	1/4 x 7/8 Round Head Rivet	72038-S	{ .30−X .01	7/32 x 1 Cotter Pin
60453-S	.25-C	Rivets - Round Head	72044-S	1.00-M	1/8 x 1-1/8 Cotter
60542-S	{ .01 .45-€	1	72054-S	1.50-M .05-X	5/32 x 1-1/4
60882-S	.01	3/16 x 3/16 Round Head Rivet	72054-5	.20-C .05-X	Cotton Tim
60894S78	.01	3/16 x 5/16 Oval Head Solid Rivet	72080-S	.20-C 1.50-M	Cotter Pin
60979-S	{ .20-C .01 .01	3/16 x 3/4 Oval Head Rivet 3/8 x 7/8 Oval Head	72091-S	{ .25-℃ .01	1-3/4
61009S 63301S78	∫ .40-C	Rivet	73902-S 73912-S7-8	.01	Clevis Pin 3/8 x 1 3/8 x 1-1/16 Clevis Pin - Hardened
63317-S7-8	.01 .35-C .01		73918-S	1.35~C	Pins
63333-S	{ .45−C .01	- 1 1	73936-S7-8	.05	1/2 x 1-1/4 Clevis Pin Hardened
63825-S10	.01	1/8 x 3/8 Tubular Rivet Oval Head -	73956⊷S	.03	3/8 x 1-7/16 Clevis Pin
63944-S10	.01	Brass 1/8 x 5/32 Oval	73984-S	.04	1/4 x 1-11/16 Clevis Pin After 5/16 x 2-1/8 Clevis
		Head Tubular Rivet	74034-S 74079-S7-8	.03	Pin 1/2 x 2-5/8 Clevis
63968-S10	.01	1/8 x 1/4 Brass Tubular Rivets - Oval	74106-S	.01	Pin - Hardened 5/16 Expansion Plug
72000-S	{ .01 .10-€	1/16 x 3/8 Cotter	74120-S	.01	1-3/16 Expansion Plug
72003-S	.50-M .10-C	1 1/10 X 1/4 COLLCI	74121-S	.01	1-1/4 Expansion Plug078083 1-3/4 Expansion
	.02-X		74127-S 74129-S	.01	Plug 2" Expansion Plug
72004-S	.02-X .10-C	Pin	74142-S	.01	1/2 x 1/8 Woodruff Key
72005-S	.35-M .02-X .05-C	1/8 x 1/2 Cotter Pin	74156-S	.04	Woodruff Key 1/4 x 1/8
y."	.030		51		

44 www.ntractorclub.com

STANDARD PARTS

de la constant	2

		STANDARI	PARIS		
Part No.	List Net	Part Name	Part No.	List Net	Part Name
74175-S	\$.01	No. 6 Woodruff Key	350830-S7-8	\$.02	No. 8-32 Round Nut
74186-S	.04	1/4 x 1-1/8 Wood-			- Steel
		ruff Key -	350835-S	.01	Nut - Speed
	:	Hardened	350860-S	.02	No. 10-32 Special
88032-S	.03	3/8 x 24-3/8 x 16			Hex Nut - Brass
		x 1-3/8 Screw	350923-S7-8	.03	Wing Nut - Special
		Stud	351025-S8	.03	7/16-20 Hex Nut
88059-S	.03	1/2-20 x 3/4 x 5/8	351059-S7	.03	1/2-20 Castle Nut
		Screw Stud	351080-S	.02	5902-20 Hex Nut
88113-S	.04	7/16-20-14 x 2-3/8	351118-S7-8	.05	13/16 Special Hex
		Screw Stud			Nut
88146-S	.03	5/16 x 24-5/16 x 18	351119-S	.03	13/16-28 Special
		x 2-13/16 Screw	0	0.7	Hex Nut
		Stud	351129-S	.07	3/4-16 Castle Nut
88371–S	.03	5/16-24 x 5/16-18 x	351177-S	.01	.093/.095 x 3/16 Plain Washer
		1-1/4 Screw Stud	251170 6	.25-C	.109/.111 x .183/
88398-S	.04	7/16-20-14-1-9/16	351178-S	.01	.187 Spring
00400	0.4	Screw Stud			Washer
88403-S	.04	7/16-20-14 x 1-5/8 Screw Stud	351187-S	.01	.25 Dia. x 128/.130
00400 0	0.1	5/16-24 x 1/3 Head-	331107-5	.01	Hole x .019/.021
89409-S	.01	less Round Point			Washer
		Set Screw	351192-S	.01	140/.145 x .25 Flat
00502 C	.04	7/16-20-14-3-1/8			Washer
88523-S	.04	Screw Stud	351253-S7-8	.01	3/16 Flat Washer
92032-S-19	.01	No. 4 x 3/16 Drive	351260-S	.01	Flat Washer .187/
92032-3-19	.01	Screw			.189 x .310/.315
97003-S	.15	3/8 Clevis - Non-	0.77.405.0	.70-C	
37 003B		Adjustable	351406-S	1 .01	O.D. Special
97013-S	.15	3/8-24 Clevis -			Washer
		Adjustable	351428-S7-8	.01	7/16 Special Plain
350101-S7-8	.02	Bolt No. 10-32	· .		Washer
350164-S7-8	.02	Throttle Adjusting	351436-S8	.01	Lock Washer 7/16
		Screw No. 10-32	351443-S7-8	.02	7/16 Special Washer
350379-S-7		Bolt - Carriage	351436-S7-8	.01	7/16 Special Lock
350433-S	.01	5/16-18 x 1 Special			Washer
		Hex Head Screw	351505-S	.01	5/8 (5/32 x 1-1/4)
		Clutch To Fly-	0 1 1 0 1 0 1 0	0.1	Flat Washer
		wheel	351505-S7-8-18	.01	5/8 (5/32 x 1-1/4) Flat Washer
350439-S	.02	5/16-24 x 9/16 Thin	251544 6	.03	815~.820 Special
050450 00	0.1	Hex Head Bolt 5/16-24 x 5/8	351544-S	.03	Lock Washer
350472-S2	.01	Special Carriage	351850-S7-8	.05	.087/.088 x 21/32
		Bolt	331630-37-6		Rivet.
350610-S	.05	7/16-20 x .88	351924-S	.02	5/32 x .5 Special
330010-3	.03	Special Hex Head	001527-0		Button Head Rivet
		Bolt	071005 0	.30-C	5/32 x 3/16 Flat
350617-S7	.03	Carriage Bolt -	351926-S	.01	Head Countersunk
		Special 7/16-20			Rivet
350635-S7-8	.10	Bolt - Front Axle	351963-S	.35-C	3/16 x .94 Special
		Pin Hex Head		.01	Oval Countersunk
350645-S	.05	7/16-20 x .84 Hex			Head Rivet
		Head Bolt	351966-S	[.01	3/16 x 3/8 Special
350719-S7-8	.05	5/8-18 Round Head		15-C	
		Bolt	351978-S	.01	Special Flat Head
350738-S	.10	Bolt		1	Tubular Rivet
350745-S	.10	5/8 Bolt - Carriage	352002-S	.01	Pin - For Battery
350830~S6	.02	No. 8-32 Round Nut			Strap
		- Brass	352035-S	.03	1/4 x .62 Special Button Head Rivet
	I.e.	1	II .	1	. BUTTOD HEAD KIVET

www.ntractorclub.com



Part No.	List Net	Part Name	Part No.	List Net	Part Name
352130-S	\$.01	.333/.388 x .48	353043-A2-S7-S8	\$.03	1/4-28 Lubricator
352150-S	.03	Special Rivet 7/16 - 1-1/2 Round	353052-S5	.02	Fitting Small 1/8 x 3/8 Pipe Plug
352200-S	.25-C	Head Rivet .043 x .047 x 3/8	353064-S	.03	Slotted 1/2 Pipe Plug -
352201-S	.01 .15-C	Cotter Pin 3/64 x .031 Cotter	353075-S	.01	Extended Head 3/8 Dia. Steel Ball
352250-S	.04–X .03–X		353076-S 355000-S	.01	1/4 Steel Ball No. 4-36 x 1/4
352472-S7-8	.01	.120/.130 Pin For Brake Shaft			Screw
352581-S7-8	.01	5/16 x 1-1/2 Special	355025-S7-8 355027-S	.01	No. 6-32 x 1/4 Screw No. 6-32 Screw
352592-S	.04	Flat Head Pin 1/4 x 3/8 Clevis	355245-S 355940-S7-8	.05	No. 12-24 x 5/8 Screw 1/4-20 Special Wing
352625-S7-8	.15	Pin 3.38 x.75 Clevis Pin	356051-S	.10	Nut Manifold Cover Stud
353027-A2-S7-8 353034-A1-S7-8	.05	1/8 Lub. Fitting 1/4-28 Lubrication	356181-S	.05	Nut .115 Lock Washer
		Fitting - Straight - Long	356211-S 356430-S	.05	No. 22-3/8 Flat Washer Washer
			356803-S7-8 358081-S		1/2-20 Hex Nut 5/8 Ball
			000001-0	• 20	376 Barr
				,	
	:				
				1928g	
	Sec.			~:	
			And the second		
				11.00	
	1.4				

SYMBOLS



\$	For service on all tractors.			Also used		12532	12556	12611	12627
	OV 4010 - 1 OV 4010 1 N- 1 4- N- 1501	.		12501 12503	12512 12518	12535	12559	12615	12633
	9N-4012 and 9N-4013 used on tractors No. 1 to No. 1591	•		12504	12521	12537	12573	12617	12635
	TOVOTOPH			12506	12525	12538	12574	12619	12638
	EXCEPT 1528 1537 1546 1551 1556 1564 156	.,		12508	12526	12542	12603	to	12644
		11 -		12509	12527	12546	12610	12624	12853
		•		12511	12530	12549		12626	12000
	1531	. ·		12911	12000	22012		•	
	1604 equipped with cast iron housings.		+						-
-	1004 equipped with east 11on housings.	,	# U	sed on all	tractors	from No.	12499 to	No. 15002.	.
	9N-4012-A and 9N-4013-A used on tractors after No. 159	1							
	to No. 6019.	- 1		Also on	tractor	numbers			
		- 1		15198	15698	15751	15815	15851	16083
	EXCEPT 1604, 3813, 5408.			15202	15699	15755	15822	15859	16155
				15207	15710	15758	15824	15861	16157
	Also used on			15280	15714	15761	15826	15862	16159
	6138 6338 6382 6457 6525 6572 661	. 11	- 1	15290	15717	15763	15827	15864	16165
	6202 6339 6386 6483 6547 6574 663	- 11	-	15292	15723	15779	15829	15865	16169
	6251 6346 6400 6515 6548 6590 664	- 11		15306	15724	15780	15831	15867	16179 16187
	6260 6347 6447 6522 6561 6610 664	16		15307	15728	15785	15841 15842	15869	16332
	6335 6367 6454			15319	15729	15801	15844	15871	16873
	OV 4010 D 4 OV 4010 D 411 4			15397 to	15736	15802	to	15879	to
	9N-4012-B and 9N-4013-B used on all tractors after No	·		15462	15739	15804	15846	15885	16879
	6018.	1		15464		15807	15848	16017	16881
	FYCEDT			to	15746	15809	15849	16019	16950
	EXCEPT 6138 6338 6382 6457 6525 6572 661	7		15622 15626	. 15748	15810			16953
	6202 6339 6386 6483 6547 6574 663	- 11		13020		-			10300
	6251 6346 6400 6515 6548 6590 664		_			,			
	6260 6347 6447 6522 6561 6610 664	16	⊗U	sed on all	tractors	after No	. 15001.		1
	6335 6367	- 1				•			
				EXCEPT					
	NOTE	- 1		15198	15698	15755	15815	15851	16083
١.				15202	15699	to 15758	15822	to 15859	16155
	When servicing 4012, 4013, 4012-A and 4013-A ORDER			15207	15710	15761	15824	15861	16157
	OV 4010 T V CO TO TO TO THE			15280	15714	15763	15826	15862	16165
	9N-4012-B Housing 9N-523-B Gasket			15290	15717	15779	15827	15864	16169
	9N-4013-B Housing 9N-562-B Plate			15292	15723	15780	15829	15865	16179
-				15306	15724	15785	15831	15867	16187
Y	9N-523-A Gasket) Used on all housings except			15307	15728	15801	15841	to	16332 16873
١.	9N-562-A Plate 4012-B and 4013-B	-		15319 15397	15729	15802	15842 15844	15869 15871	to
	SN-302+A Place / 4012-B and 4010-B	- 1		to	15736	15804	to	15879	16879
\vdash				15462	to	15807	15846	15885	16881
1	9N-523-B Gasket) Head with 4012 B and 4013-B Housings	. 1	-	15464	15739 15746	15809	15848	16017	to
1	9N-523-B Gasket Used with 4012-B and 4013-B Housings	" ∥	1	to 15622	15748	15810	15849	16019	16950 16953
				15626	15751				10933
					1			. 193	
•	Used on all tractors.							Alch L	
	NOTE: On tractors No. 1 to 2499 and those listed herei	in		sed on all	tractors	after No	. 5677 EX	EPT those	listed
	MOIE: On tractors No. 1 to 2499 and those fisted nerez	.		below.	P				
	2532 2566 2614 2643 2725 2780 279	95	1	o service a	ir clean	ers on tr	actors be	fore No. 5	678 and
	2535 2576 2630 2652 2754 2784 280			numbers lis					
١.	2543 2589 2635 2654 2765 2785 305	59		Pipe.	, tou more	24, 04401	,,,,,,,,,,,,,,,,,,,,,,,,,,,,,,,,,,,,,,,		
	2548 2591 2636 2664 2777 2794 315	50			٠.,				
	2557 2596		7	he oil cup	and clamp	are inter	changeab1	e with 9N-9	658-C1,
		- 1		oil cup, an	nd 9N-962	8-C1, cla	mp assemb	ly.	<i>'</i>
	order the following:		1						
	1 ON OCCUPATIONS		1.			5678 and		7204	7400
	1- 9N-9002-A Gas Tank 1- 9N-9126 Adapter, tank to tank support	. 1		5711	6226		507 65 to t		
1	1- 9N-9126 Adapter, tank to tank support 2- 20386-S2 Bolt			6162	6240	6407 6	to 65		
	2- 350379-S7 Carriage Bolt	- 1		6163	6249	6116	523 68	7300	
	2- 33797-S2 Nut			6166 6188	6257	SAEE .	525 69	7302	3.000
	2- 33798-S7 Nut			6193	6268	6450		7412	10.00
1	4- 34806-S Lock Washer			6202	6271	6400		82 7415	
	4- 34706-S Flat Washer			6204	6275	6407		⁵⁹ 7418	No. 1 (C)
			i	6207	6337	6400		7410	
Γ				6211	6338	6401		90 91 7423	7471
B	Used on first 4000 tractors.			6221	6339	6500	to 70	93 7425	
L				6224	6381	6	5552 '4	01 7426	7571
				0424	6386		7.5		•
Ø	Used after first 4000 tractors to No. 12500.								
	ENCHAN	- "	, .						
1	EXCEPT 10732 11470 12157 12400 12490 1249	97			٠.				-
1.	11148 11497 12168 12484 12492 1249								
	11400 12142								



SYMBOLS

1										after No.	9 7		
1.00	EXCEPT							EXCEPT		7 7-			
1	0732	11470	12457	12400	12490	12497		12501	12512	12532	12556	12611	1262
1	1148	11497	12468	12484	12492	12499	-	12503	12518	12535	12559	12615	1263
1	1400	12142						12504	12521	12537	12573	12617	1263
100	11/1/							12506	12525	12538	12574	12619	1263
1 3 A	Also used	on trac	tors					12508	12526	12542	12603	to	1264
1	2501	12512	12532	12556	12611 -	12627		12509	12527	12546	12610	12624	1285
1	2503	12518	12535	12559	12615	12633	- .	12511	12530	12549		12626	*****
121	2504	12521	12537	12573	12617	12635							
1	2506	12525	12538	12574	12619	12638		Also used	ion trac	tors	-		
1	2508	12526	12542	12603	to	12644		10732	11470	12157	12400	12490	1249
1	2509	12527	12546	12610	12624	12853		11148	11497	12168	12484	12492	1249
1	2511	12530	12549		12626	. ,		11400	12142	14100	**TOT	****	1443

‡	Used on all	tractors thru	tractor No.	13883 EXCEPT	casting hoods and	the following	tractor numbers.
----------	-------------	---------------	-------------	--------------	-------------------	---------------	------------------

10213	12585	12699	12807	13088	13186	13364	13512	13701
1073		12701	12809	13089	13188	13370	13512	to
11148	10507	12703	to	13090	13190		13520	13708
11400	12590	to	12811	13092	13191	13372	to	13710
11470	. 10	12707	12815	13094	13193	13373	13522	13711
11490		12708	to	13094	to	13375	13527	13713
12142		12711	12817	13098	13218	to 13386	13531	13715
12157		12712	12819	13099	13220	13388	13534	
12168	1000	12714	12820		to	to	13535	13717
12360	10600	to	12824 to	13102 to	13224	13391	13546	13718
12392	το	12716	12828	13107	13226 to	13393	13548	13720
12484	12003	12718 to	12831	13109	13229	to 13397	to	13722
12492	12000	12722	to	13111	13233	13399	13550	13724
		12724	12833	to	to	13400	13554	13741
12497		12726	12839	13113	13249	to	13555	13743
12499		to	12843	13115	13251	13403	13560	to
12500		12728	to 12848	13117	to 13260	13405	13566	13753
12502		12730	12851	13119	13262	13406	13569	13755 to
12505	12020	12731	12852	13121	to	13410	13570	13761
12510		12733	12854	13126	13273	13412	13574	13764
12517	A 4000	12735	12923	13129	13275	13414	to	13766
12519	10000	12737	12945	to	to	13416	13578	13768
12520	10004	to	12948	13131	13296	13417	13580	13769
12522	to	12739		13133	13298	13419	to 13596	13770
12523	12636	12743 to	12967	13134	13299	13420	13598	13772
12528	14037.	12757	12970	13136	13300	to	13600	
12531	12009	12759	12972	to	13301	13423	13602	13774
12534		to	1 to	13138	13303	13425	to	13776
12536		12761	12979	13140	to 13310	to 13430	13620	13777 to
12539		12763	12985	to 13142	13312	13432	13622	13779
12540	12653	12765	13004	13144	to	to	to	13781
12544	12656	12767	13038	13146	13318	13463	13624	to
12545	12658	12769	13045	13147	13322	13465	13626	13785
12552	to	12771	13047	13149	13323	13466	to 13629	13787
12553		12773	13048	to	13325	13469	13631	13789
12554		to	13050	13152	13332	13470	to	13791
12555		12779	13053	13154		13472	13639	13793
12557		12781	13054	13156	13334 to	to	13641	13796
12560		12784	13061	13157	13338	13477	13643	to 13803
12562	10000	12786	13062	13159	13340	13482	to 13669	
12563	3 4 6 77 77	12789	13063	13161	13342	13483	13671	13805
12565	12677	to	13064	to	to	13487	to	13806
to	12680	12793	13066	13170	13347	13489	13686	13809
12572		12795	13069	13172	13349	13490	13688	13826
12575		12796	13071	to 13174	13356	13494	to	13828
12576	,	12798	13072	13176	13358	13495	13691	to
12579	1,125 4 Marie 11 1 1 1 1 1 1 1 1 1 1 1 1 1 1 1 1 1	12799	13077	to	13359	13506	13693	13837
12581		12800	13084	13179	13361	13508	to 13697	13839
12584		12802	to 13087	13181	13362	13509	13091	13883
3	12698	1001	10007	13184	15502	1,		13003
163	300	12804		192				

@ Used on all tractors beginning with No. 13884 and on the tractor numbers appearing above.

WARRANTY

The Ford Motor Company warrants all such parts of new Ford tractors, EXCEPT TIRES, for a period of ninety (90) days from the date of original delivery to the purchaser of each new Ford tractor, as shall, under normal use and service, appear to it to have been defective in workmanship or material. This warranty shall be limited to shipment to the purchaser without charge except for transportation, of the part or parts intended to replace those acknowledged by the Ford Motor Company to be defective. The Ford Motor Company cannot, however, and does not accept any responsibility in connection with any of its tractors when they have been altered outside of its own factories or branch plants. If the purchaser shall use or allow to be used in the tractor, parts not made or supplied by the Ford Motor Company, then this warranty shall become void. The Ford Motor Company does not undertake responsibility to any purchaser of its products for any undertaking, representation or warranty made by anyone selling its products beyond those herein expressed.

The Ford Motor Company reserves the right to make changes in design and changes or improvements upon its products without imposing any obligation upon itself to install the same upon its products theretofore manufactured.

FORD MOTOR COMPANY



"-Have it in the bin,
when the Farmer comes in."